STANLEY.



Commercial Hardware

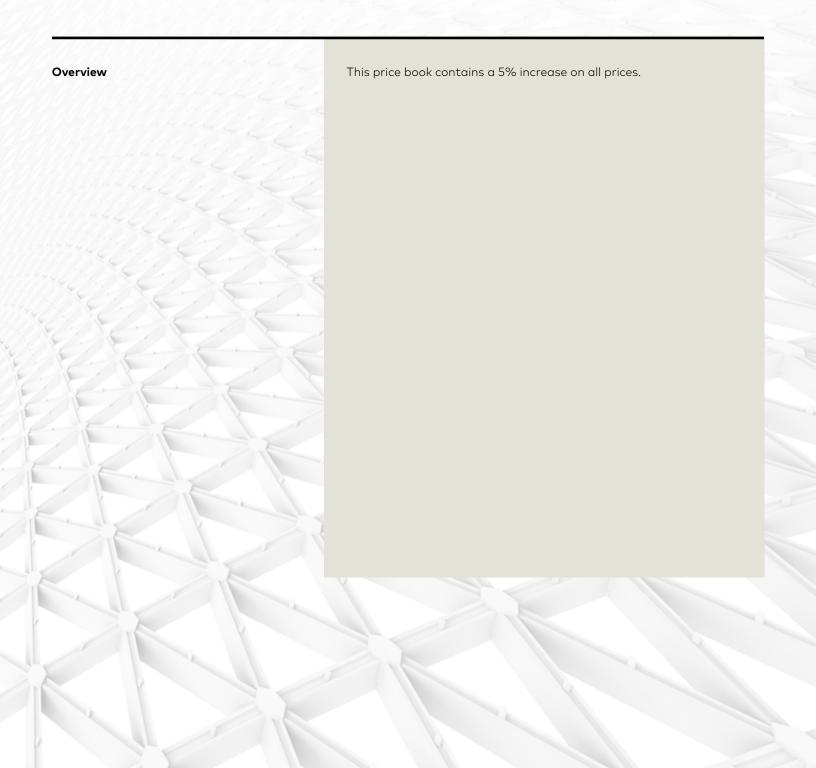
PRICE LIST 72CH

EFFECTIVE: SEPTEMBER 6, 2021

dormakaba

What's New

This price book is set to take effect on September 6, 2021. It features new pricing, updated product information and other details. All changes are listed below for quick reference.



General information

Table of contents

General information

Terms and conditions of sale	
Limited warranty	6-7
BEST Masterkey code and	
Masterkey service policy	
Quoting & Ordering	94
Return authorizations	95-97
Purchase order	98-99
Keying system summary	100-101

Cylinders keys & keying

Keying options	10
Key stamping	
Key blanks	
Cut keys	
Uncombinated SFIC cores & key blanks	
Cylinder options	
Cylinder parts	

Cylindrical locksets | Grade 1

Cylindrical locksets Grade 2	
QCL 200 Series	7

Interconnected	locks Grade 2
QCI200 Series	

Tubular locksets Grade 2	
QTL200 Series	4-38

Auxiliary deadbolts | Grade 2

QDB200 Series

Exit devices & trims Heavy duty QED100 Series
Exit devices & trims Mullions QRM100 Series
Exit devices & trims Narrow stile QED200 Series
Exit devices & trims Standard dutyQED300 Series
Door closers Extra heavy duty QDC100 Series80-83
Door closers Heavy duty QDC200 Series
Door closers Standard duty QDC300 Series
Index Weights & measurements

General information

Terms and conditions of sale

Acceptance. The following Terms and Conditions of sale are applicable to all Quotations, Contract, Purchase Orders, Order Acknowledgement Forms, and sales of Seller's services and products, and are the only applicable terms and conditions thereto, except for terms establishing prices, quantities, delivery schedules, terms of payment, invoicing, shipping instructions, and the identification of the products associated with each transaction. If any conflict exists between the Terms and Conditions and a Quotation, Purchase Order, Order Acknowledgment form, or sale, these Terms and Conditions shall prevail BY REQUESTING A QUOTATION OF ORDERING ANY PRODUCTS OR SERVICES FROM SELLER, BUYER AGREES TO ALL THE FOLLOWING TERMS AND CONDITIONS. If a written contract signed by both parties is in existence covering the sale of the goods and services, the terms and conditions of the contract shall control to the extent they are inconsistent with these Terms and Conditions.

1. **Order Procedure.** Buyer may or may not request the preparation of a Quotation prior to ordering any products or services from Seller. Buyer then shall place a Purchase Order with Seller. By placing a Purchase Order, Buyer makes an offer to purchase products or services from Seller pursuant to these Terms and Conditions. Seller, in its discretion, may accept or reject the Purchase Order. If Seller accepts the Purchase Order, Seller shall issue an Order Acknowledgement Form confirming Buyer's order. No Purchase Order is binding on Seller unless accepted by Seller as provided in these Terms and Conditions.

2. **Quotations.** All Quotations by Seller are subject to change or withdrawal without prior notice to Buyer unless otherwise specifically stated in the Quotation. All resulting Purchase Orders become effective only if and when approved and accepted in writing by Seller by the issuance of its Order Acknowledgement Form. Seller reserves the right to discontinue manufacture of any products or change products materials, design, or specifications without notice.

3. Site Requirements.

- a. The Quotation is contingent upon all work being performed during normal business hours unless otherwise negotiated and a mutually agreeable schedule. The Quotation is calculated on one continuous installation engagement based on acceptable site conditions where other dependent scopes have completed preparation for proposed materials (i.e. electrical work, floor work, adjacent construction). When Buyer has given authorization for work to begin, no other scopes may impede Seller's ability to complete installation in agreed upon area. Seller reserves the right to invoice for costs that are incurred due to unacceptable site conditions or delays by others resulting in additional installation visits.
- b. Signed acceptance by Buyer of shop drawings and/ or submittals shall be interpreted as acceptance that proposed scope is the correct interpretation of construction documents. Any field verification and/or work required by others as detailed in the submittal will be provided and coordinated by Buyer. Work shall not begin nor shall orders be placed for any projects until all shop drawings and submittals have been approved in writing by Buyer.

4. **Warranty.** For a period of twelve (12) months from the date of delivery, Seller warrants only that all products sold pursuant to a Quotation or Purchase Order will conform to the description in this Price Book and will be free from defects in workmanship and materials. Extended warranties are available for an additional cost. Seller is not responsible for defects or damages caused by wear and tear, consumable materials, vandalism, fires, storms, floods, acts of God, misuse, abuse or alteration by any company other than Seller. Seller further

warrants that Buyer will receive good and valid title to the products. Any claim on account of nonconforming or defective products or for any other cause whatsoever shall conclusively be deemed waived by Buyer unless written notice thereof is given to Seller promptly after discovery but no later than sixty (60) days from date of shipment. Seller shall have the right either to replace or repair any nonconforming or defective products, to refund the purchase price upon return of the products, or to grant a reasonable allowance on account of such nonconformance or defect Seller's liability and Buyer's exclusive remedy for nonconforming or defective products shall be limited solely to replacement, repair, refund, or allowance as Seller may elect. Seller shall be given reasonable opportunity to investigate all claims and no materials shall be returned to Seller until after inspection and approval by Seller and receipt by Buyer of written shipping instructions from Seller. Buyer acknowledges and agrees that the remedies set forth in this paragraph are Buyer's exclusive remedies for the delivery of nonconforming or defective products.

Additional Warranties

- a) No credit will be provided for any work completed by others during warranty term.
- b) Warranty work will be performed during normal business hours with our standard response times. Any warranty work taking place beyond normal business hours or with expedited response time may be billable.
- c) Products repaired or replaced under the warranty are warranted only through the remainder of the original warranty period.

Disclaimer of Further Warranties. Except as set forth above, there is no warranty, representation, or condition of any kind, express or implied (including no warranty of merchantability or fitness of the products for any use contemplated by Buyer) concerning Seller's products or services and none shall be implied by law. 5. Limitation of Liability and Remedies. Seller shall not be liable, and Buyer waives all claims against Seller for any incidental, consequential, or special damages, including without limitation, lost revenues and profits even if Seller has been advised of the possibility of such damages. Buyer's exclusive remedy for any cause of action under these Terms and Conditions is a claim for damages and in no event will damages or any other recovery of any kind against Seller exceed the purchase price of the specific products or services as to which the claim is made. Seller will not be liable to Buyer for any loss, damage, or injury to persons or property resulting from the handling, storage, transportation, resale, or use of the products in manufacturing processes, or in combination with other substances, or otherwise.

6. Intellectual Property Indemnification. (a) Seller agrees to defend, indemnify and hold Buyer harmless against any claims, costs, damages, liability and expenses resulting from actual or alleged patent, trademark, or copyright infringement, misappropriation of confidential information, or violation of any other intellectual property right, domestic or foreign, in the selling or use of any part or product that is owned by Seller and that pertains to the subject matter of a Quotation, Purchase Order, or sale of products or services (provided that the product is not modified in anyway by Buyer or any other party, and that the product is used in the manner intended by Seller). If a suit or claim results in any injunction or any other order that would prevent Seller from supplying any product falling under a Quotation, Purchase Order, or sale, or if the result of such a suit or claim would, in the reasonable opinion of Seller, otherwise cause Seller to be unable to supply such products, Seller shall have the right, at its option, if it so chooses, to do one or more of the following: (i) secure an appropriate license

General information

Terms and conditions of sale (continued)

to permit Seller to continue supplying the products to Buyer; (ii) modify the relevant product so that it becomes non-infringing, provided that any modification does not cause any material change to the operation or performance of the product; or (iii) replace the relevant product with a non-infringing but practically equivalent product. (b) Buyer agrees to defend, indemnify, and hold Seller harmless against any claims, costs, damages, liability and expenses resulting from actual or alleged patent, trademark, or copyright infringement, misappropriation of confidential information, or violation of any other intellectual property right, domestic or foreign, in the making, using or selling of any product or using any process that is owned by Buyer or is designed or specified by Buyer and that pertains to the subject matter of a Quotation, Purchase Order, or sale.

7. **Ownership of Inventions.** All drawings, know-how, designs, confidential information, and the like disclosed to Buyer by Seller and all rights therein will remain the property of Seller. Buyer shall have no claim to, ownership interest in, no license to, or no rights to any information provided or communicated by Seller.

8. Lead Times. If applicable, lead times are based on standard requirements by factory to provide materials proposed. Ship dates will be provided as estimate only once order is placed with the factory. Adequate packaging will be provided for any normal shipping circumstance such that materials will be protected and labeled as required. Special packaging may be provided for an additional expense. Shipping will be cost effective unless expedited fees are accepted by Buyer. If materials are to be provided to job site or Buyer location, dormakaba will make an informed decision as to the best instruction to provide the shipping company. If materials are not required to have direct delivery, materials will be brought to branch for pickup by Buyer. All freight terms shall be FOB. Any claims for damage in transit or lost freight, receiving, and inspection of materials is the responsibility of Buyer. It is a requirement of Buyer to inspect and review all materials prior to accepting shipment.

9. Title/Risk of Loss. All products shall be shipped FOB Seller's manufacturing facility to Buyer's designated delivery location. Unless otherwise agreed by the parties, Seller shall select the method of and carrier for the products. Seller reserves the right to ship items in a single or in multiple shipments. Title and risk of loss to products ordered passes to Buyer upon delivery of the products to the freight carrier. Unless mutually agreed upon in writing, shipping dates are approximate and are based upon prompt receipt of all necessary information.

10. **Prices.** Quoted price is valid for 90 days. Seller reserve the right to revise quotations after the 90 days. All accepted Purchase Orders are subject to Seller's price in effect at time of shipment. Buyer shall be responsible for any increase in freight rates or transportation charges occurring after Seller prepared the Order Acknowledgment Form. on the Order Acknowledgment Form. Buyer shall pay to Seller in addition to the purchase price the amount of all fees, duties, licenses, and all sales, use, privilege, occupation, excise, or other taxes, federal, state, local, or foreign which Seller is required to pay or collect in connection with products or services sold to Buyer.

11. **Payments.** Unless otherwise agreed in writing between the parties, all Seller's invoices are payable within thirty (30) days of their date. Time is of the essence. Interest on past due amounts will be assessed at the rate of 1.5% per month (18% per annum), or the maximum allowable by law.

Seller reserves the right to full payment upon completion of work unless credit is pre-established. For any work requiring materials purchase or scheduling, a 50% deposit is due at time of proposal acceptance. Twenty percent (20%) of the Quotation, Purchase Order value may be billed after job award. Joint check agreements may be requested at the discretion of Seller. If payment is outstanding for any one account, work may be stopped and outstanding orders cancelled until account is restored. Should Seller require the use of collection, attorney's fees, or fees for insufficient funds, Buyer agrees that these funds will be repaid to Seller. Seller retains the right to file a lien against all or part of the property being improved. Seller reserves the right to add a 2.5% charge if invoice becomes delinquent beyond terms.

12. **Cancellation.** In the event a Buyer's Purchase Order and the issuance of an Order Acceptance Form is cancelled, it will be subject to standard 20% restocking fees, cancellation fees, engineering fees, materials & freight costs incurred, and administrative fees. Standard cancellation is 20% of order as long as no materials have been ordered. Should Buyer release material orders, Buyer will be liable for that portion of the job and 20% of the remaining amount of work unperformed/ unordered.

13. **Storage.** If applicable, Seller reserves the right to implement a storage fee if delivery is delayed after agreed upon date. Should project timeline require storage of materials, Seller reserves the right to bill for those materials at the time they have been received at a Seller location, Buyer location, or at job site. Certificate of insurance for stored materials can be provided to Buyer upon request. Signed acceptance by Buyer of shop drawings and/or submittals shall be interpreted as acceptance that proposed scope is the correct interpretation of construction documents. Any field verification and/or work required by others as detailed in the submittal will be provided and coordinated by Buyer.

14. **Insolvency.** Seller may, at any time or times, suspend performance of any order or require payment in cash, security, or other adequate assurance satisfactory to Seller when, in Seller's opinion, the financial condition of Buyer or other grounds for insecurity, including the filing of a petition for bankruptcy, warrant such action.

15. Force Majeure. Seller shall not be liable for any delay in fulfilling any order due to (a) fires, floods, strikes, or other labor disputes, accidents to machinery, acts of sabotage, riots, precedence or priorities granted at the request or for the benefit, directly or indirectly, of the federal or any state government or any subdivision or agency thereof, delays in transportation or lack of transportation facilities, restrictions imposed by federal or state legislation or rules of regulations thereunder; or (b) any cause beyond the control of Seller.

16. **Ownership of Equipment.** Unless otherwise agreed in a writing, all material, equipment, facilities, and special tooling, which term includes but is not limited to jigs, dies, fixtures, molds, patterns, special taps, special gauges, special test equipment, and manufacturing aids and replacements thereof, used in the manufacture of the products covered by any order shall remain the property of Seller. Any material, tooling, and equipment furnished to Seller by Buyer shall be and remain the prosents of Buyer with the title to and right of possession remaining in Buyer.

17. **Confidential Information.** All information furnished or made available by Seller to Buyer in connection with a transaction shall be held in confidence by Buyer. Buyer agrees not to use such information or disclose such information to others without Seller's prior written consent. The obligations of this paragraph does not apply to any information which (a) at the time of disclosure was, or thereafter becomes, generally available to the public by publication or otherwise through no breach by Buyer of any obligation herein, (b) Buyer can show by written records was in Buyer's possession prior to disclosure by the

General information

Terms and conditions of sale (continued)

disclosing party, (c) is legally made available to Buyer by or through a third party having no direct or indirect confidentiality obligation to Seller with respect to such information, (d) was independently developed by Buyer without use of any of Seller's confidential information, or (e) is required to be disclosed pursuant to applicable law.

18. **Waiver.** No waiver by Seller of any of these Terms and Conditions shall be effective unless explicitly set forth in writing and signed by Seller. No failure to exercise, or delay in exercising, any rights, remedy, power, or privilege arising from these Terms and Conditions shall operate or be construed as a waiver thereof, nor shall any single or partial exercise of any right, remedy, power, or privilege hereunder preclude any other or further exercise thereof or the exercise of any other right, remedy, power or privilege.

19. **Assignment.** No assignment of any right or interest or delegation of any obligation or performance of Buyer under this order may be made without the prior written consent of Seller. Any attempted assignment or delegation will be wholly void and totally ineffective for all purposes.

20. **Choice of Law.** All sales, agreements for sale, offers to sell, proposals, acknowledgments and contracts of sale, including, but not limited to, Purchase Orders accepted by Seller, shall be considered a contract under the laws of the State of Delaware, and the rights and duties of all persons, and the construction and effect of all provisions hereof, shall be governed by and construed according to the laws of the State of Delaware.

21. **Integration Clause.** These Terms and Conditions constitute the entirety of terms and conditions, except as set forth in paragraph one, governing the sale and purchase of products and services sold by Seller. No modification of these Terms and Conditions shall be of any force or effect unless in writing and signed Seller and Buyer. Buyer may desire to utilize its own form of acknowledgment or acceptance of these Terms and Conditions. However, the use of any such form shall be for convenience only. No modification of these Terms and Conditions shall be affected by the acknowledgment or acceptance of purchase orders, shipping instruction forms, bills of lading or any other document containing terms or conditions at variance with or in addition to those set forth herein, all such varying or additional terms being hereby objected to and rejected by Seller and deemed to be waived by Buyer.

General information

Limited warranty

What is Covered: dormakaba USA Inc. ("dormakaba USA") warrants that the Products manufactured by dormakaba USA, identified below, are free of defects in materials and workmanship as outlined below. The sole and exclusive liability of dormakaba USA under this warranty is limited to the repair or replacement of any Product or component part covered by the warranty at the sole discretion of dormakaba USA.

Who is Covered: This warranty is extended only to dormakaba USA's distributors of products and the end user who purchases products for purposes other than resale (collectively, "Purchaser").

Hardware Warranty Period:

QCL Cylindrical Lock, QTL Tubular Lock, QMS/QME/QML Mortise Lock, QCI Inter connected Lock, QDB Auxiliary Deadbolt, QDC Door Closers, QED Exit Devices, QET/QRT Exit Trim, QGI Inter connected Lock, QGT Tubular Lock, QGD Deadbolt and QRM Mullions shall have the following warranty periods:

- Mechanical products warranty term shall be limited lifetime for a period of the useful life of the building in which the products are originally installed.
- Electrical products shall be warranted for one (1) year from the date of sale.
- 6CS and 7CS products shall have the following warranty period:
- Three (3) years from the date of sale.

Finishes shall be warranted for three (3) years from the date of sale excluding US10B/613 "Oil Rubbed Bronze" finish.

Warranty Claims: Any Products believed to be defective as covered by this warranty may not be returned without prior written Returned Materials Authorization (RMA) from dormakaba USA Product Support (855) 365-2407 covering specific items and quantities within thirty (30) days from the discovery of the alleged defect(s). dormakaba USA will inform the purchaser where to ship said Product(s), shipping charges prepaid by you, for examination. In the event such examination reveals a defect covered by this warranty; dormakaba USA will, at its sole option, repair or replace the Product, and return it or its replacement to the purchaser, with charges only for shipping.

Exclusions: This warranty specifically excludes, and Best shall not be held responsible for the following:

- a) COSTS ASSOCIATED WITH INSTALLING, REMOVING OR REINSTALLATION OF THE PRODUCT.
- b) Damage caused by Product malfunction or failure attributable to acts of God.
- c) Improper use or installation.
- d) Poor or no maintenance.
- e) Work performed by someone other than an Authorized dormakaba USA technician.
- f) Failure to follow dormakaba USA's operating instructions or environmental specifications.
- g) Incorrect application, modification, vandalism, erosion or corrosion, shipping and/or handling, improper storage, accident, misuse, abuse or any other cause not within the control of dormakaba USA.
- This warranty is void if any modification is made to the warranty product, regardless of whether the modification causes or contributes to the alleged defect.

All modifications are made at the risk and expense of the party making the modifications.

General information

Limited warranty (continued)

- i) dormakaba USA shall not be liable for any repairs, replacements, or adjustments to the product or any costs of labor performed by the Purchaser or others without dormakaba USA's prior written approval.
- j) dormakaba USA provides no warranty or guarantee that its cores and/or cylinders will function properly or be mechanically compatible with products not manufactured by dormakaba USA.
- k) US10B/613 finish is considered to be a living finish that will change over time with use and age and is expressly excluded from this warranty. The finish changes that occur are indicative of normal wear and tear and reflect the essence of a living finish. The finish changes are not considered manufacturing defects and are not covered by this warranty.

Third Party Warranty: Except as otherwise provided above, dormakaba USA makes no warranty, express or implied, with regard to third party hardware or software and expressly disclaims the implied warranties or conditions of merchantability or merchantable quality, fitness for a particular purpose, title, infringement and those arising by statute or otherwise in law. Customer's sole recourse for warranty claims is with the manufacturer of the Product. However, dormakaba USA agrees to pass through any third-party warranty that dormakaba USA receives from the manufacturer of the Products to Purchaser. The extent of any third-party warranty details, terms and conditions, remedies and procedures may be expressly stated on, or packaged with, or otherwise accompanying the Products.

LIMITATION OF WARRANTIES: THIS WARRANTY IS GIVEN EXPRESSLY AND IN PLACE OF ALL OTHER WARRANTIES, EXPRESS OR IMPLIED, INCLUDING ANY IMPLIED WARRANTIES OF MERCHANTABILITY OR FITNESS FOR PARTICULAR PURPOSE. THERE ARE NO UNDERSTANDINGS, AGREEMENTS, REPRESENTATIONS, OR WARRANTIES NOT SPECIFIED HEREIN.

dormakaba USA SHALL NOT, IN ANY EVENT, BE LIABLE FOR ANY CONSEQUENTIAL, INCIDENTAL, INDIRECT, SPECIAL OR PUNITIVE DAMAGES SUFFERED BY PURCHASER OR ANYONE CLAIMING BY, THROUGH OR UNDER PURCHASER, AS A RESULT OF THE CONDITION OF THIS PRODUCT, OR ANY PART OR PORTION THEREOF.

SOME STATES DO NOT ALLOW LIMITATIONS ON HOW LONG AN IMPLIED WARRANTY LASTS OR PROHIBIT THE EXCLUSION OR LIMITATION OF INCIDENTAL OR CONSEQUENTIAL DAMAGES, SO THE ABOVE LIMITATION AND EXCLUSIONS MAY NOT APPLY IN YOUR STATE.

THIS WARRANTY IS GOVERNED BY THE LAW OF THE STATE OF INDIANA WITHOUT REGARD TO ITS CONFLICTS OF LAW PRINCIPLES. dormakaba USA AND PURCHASER AGREE THAT THE UNITED NATIONS CONVENTION ON CONTRACTS FOR THE INTERNATIONAL SALE OF GOODS SHALL NOT APPLY TO SALE OF THE PRODUCTS COVERED BY THIS WARRANTY.

General information

BEST Masterkey code and Masterkey service policy

I. DISTRIBUTOR MASTERKEY SERVICES

All dormakaba USA Inc. ("dormakaba USA") Authorized Distributors, Aftermarket Wholesalers, and Locksmiths ("Authorized Distributors") can create, modify or extend masterkey codes for the benefit of their end user customers ('End Users") for Best non-patented masterkey systems; provided, however, the services must be performed in line with industry standards. With the express written permission of dormakaba USA, select Authorized Distributors can create, modify or extend masterkey codes for the benefit of End Users for a Best Patented Masterkey System (pursuant to the terms and conditions of Section C below). Authorized Distributor's failure to comply with the terms of this policy could result in dormakaba USA's termination of its Distributor Agreement as well as dormakaba USA's pursuit of any remedies available at law.

A. END USER INFORMATION AND CODE RELEASE:

All masterkey codes (both patented and non-patented) previously generated by dormakaba USA are available for distribution to End Users (and/or their designated Authorized Distributor, if applicable) via the End User Web Portal at http://masterkeycodeportal.bestaccess.com/Login.aspx. For a hard copy of the End User Information and Code Release Form, please contact your dormakaba USA End User Consultant. End user codes will be distributed solely to those Authorized Distributors (a) identified by the End User on a fully executed End User Information and Code Release Form received by Best, and (b) for the release of Best Patented Masterkey Codes, the Authorized Distributor is authorized by dormakaba USA to receive and process Best Patented Masterkey Codes (as more fully described in Section C below.) No exceptions will be made to this policy.

B. BEST NON-PATENTED MASTERKEY SYSTEM

As of September 4, 2012, dormakaba USA no longer requires a Security Authorization Form to be signed by the End User prior to dormakaba USA and/or its Authorized Distributor accepting core and key orders for non-patented keying systems. All valid End User communications for orders related to non-patented keying systems will be fulfilled at the End User's liability.

C. BEST PATENTED MASTERKEY SYSTEM

The Best Patented Masterkey System provides a higher level of protection against unauthorized key duplication and crossovers and, in order to maintain the quality of a Best Patented Masterkey System, the following terms and conditions of this policy shall apply to any and all Authorized Distributors with access to Best Patented Masterkey Systems. For the purpose of this policy, "Best Patented Product" shall mean the Best Cormax (including cores and keys), as well as any and all future product dormakaba USA designates as patented product for the purpose of this policy. "Best Patented Masterkey Systems" and "Best Patented Masterkey Codes" shall mean the respective masterkey system or codes of any Best Patented Masterkey Product.

Sale of Best Patented Product: As further described in this Section C, only those Authorized Distributors meeting certain necessary qualifications and standards shall be selected by dormakaba USA to sell Best Patented Product. Selection shall be at the sole discretion of dormakaba USA and shall be evidenced in writing via the Distributor Agreement or its select addendums.

Best Patented Security Authorization Form: It is a responsibility of the Authorized Distributor to ensure that Best Patented Product does not end up in the possession of unauthorized individuals or entities. The Authorized Distributor must ensure that the End User completes a Best Patented Masterkey System Security Authorization

Form (the "Security Authorization Form") as outlined in this Section C. The Security Authorization Form designates those individuals within the End User's organization that are authorized to place orders with the Authorized Distributor for Best Patented Product. The Security Authorization Form must be completed and signed by the End User.

It is the Authorized Distributor's full responsibility to validate the End User's signature as identified on the Security Authorization Form prior to accepting any orders for Best Patented Product.

In certain circumstances the Authorized Distributor selling the Best Patented Product will not contract directly with the End User. In these circumstances, the Authorized Distributor is required to work with its reseller to ultimately ensure that the End User submits a signed Security Authorization Form to dormakaba USA.

dormakaba USA shall have the right to audit all Security Authorization Forms maintained by the Authorized Distributors for completeness, accuracy and compliance with this Policy.

Sale of Combinated Best Patented Product through

Distributor: dormakaba USA may authorize select Authorized Distributor to purchase and resell to an End User Best Patented Product that has been combinated by dormakaba USA Personnel. In this instance, a Security Authorization Form must be completed and signed by the End User and provided by the Authorized Distributor to dormakaba USA with each Best Patented Product order.

Stocking of Best Patented Product: dormakaba USA may authorize select Authorized Distributors to purchase and stock Best Patented Product and have access to Best Patented Masterkey Codes by entering into a Best Patented Masterkey System Distributor Agreement Addendum (the "Authorized Stocking Distributor") As a condition to the Authorized Stocking Distributor's continued access to Best Patented Masterkey Codes, it must comply at all times with the Best Patented Key Systems Security Procedure. In addition, it is the responsibility of the Authorized Stocking Distributor to ensure that they have a completed <u>Security</u> Authorization Form on file for each End User that places an order with the Authorized Stocking Distributor for Best Patented product and that the Authorized Stocking Distributor authenticates the signature of each Best Patented Product order utilizing the Security Authorization Form.

Best Patented Masterkey Code Generation: To assist in reducing the possibility of duplication within a keying system and ensure security, all Best Patented Masterkey Codes must be created, modified and/or extended by Best's masterkey personnel and/or an Authorized Stocking Distributor. The unauthorized duplication or release of Best Patented Masterkey Codes to non-authorized people or organizations, including, but not limited to, unauthorized distributors, wholesalers, private locksmiths, other lock manufacturers, architects, or contractors, is a violation of this policy as well as the infringement of patent rights and other intellectual property rights of dormakaba USA. In addition to any other recourse available under law, the unauthorized release of Best Patented Masterkey Codes by any Authorized Stocking Distributor shall result in immediate termination

Best Patented Masterkey System Exclusive Keyways: Upon request from an End User to release Best Patented Masterkey Codes previously generated by dormakaba USA that are on an exclusive keyway, dormakaba USA will send a notification to the End User reminding them that their patented codes are on an exclusive keyway. dormakaba USA will provide a copy of this notice to the Authorized www.stanleyhardwarefordoors.com • Phone: (855) 365-2407 • Fax: (877) 835-1030 Price List 72CH

General information

BEST Masterkey code and Masterkey service policy (continued)

Stocking Distributor. To assist in reducing the possibility of duplication within an End User exclusive keying system and ensure security, all exclusive Best Patented Masterkey Codes must be created, modified and/or extended and recorded in dormakaba USA's BESTCode masterkey code management tool.

Should dormakaba USA approve an Authorized Stocking Distributor to establish a Best Patented Masterkey System on an exclusive keyway, the Authorized Stocking Distributor shall be required to sign a <u>Best Patented Masterkey System Exclusive Keyway Addendum</u>. To assist in reducing the possibility of duplication within a Distributor exclusive keying system and ensure security, all exclusive Best Patented Masterkey Codes must be created, modified and/or extended and recorded in dormakaba USA's BESTCode masterkey code management tool.

Copies of Best Patented Masterkey Codes: dormakaba USA shall have a right to a copy of all Best Patented Masterkey Codes that have been originated, modified, extended or otherwise maintained by the Authorized Stocking Distributor in the dormakaba USA BESTCode system in order for dormakaba USA to be able to provide continued support either directly, or indirectly, to the End User.

II. BEST MASTERKEY SERVICES

A. BEST MASTERKEY SERVICES PROVIDED TO DISTRIBUTOR: dormakaba USA, upon request and at its sole discretion, may provide select masterkey services to an Authorized Distributor for both non-patented masterkey systems and Best Patented Masterkey Systems. In order for an Authorized Distributor to place an order for the extension of, or modification to, a masterkey system previously created or maintained by dormakaba USA, the End User must have selected that Authorized Distributor as its authorized designee in the End User Information & Code Release Form received by dormakaba USA. Complete keying instructions must be given before a Best order can be properly acknowledged with an estimated delivery date. dormakaba USA reserves the right to charge for the service of a customized masterkey security solution with the purchase of a Best product. A masterkey service charge will be assessed for each order for cylinders or cores for use in non-Best manufactured locks for which Best has an equivalent product. Best Patented Masterkey System products shall not be provided without the associated masterkey services being provided by dormakaba USA. All Masterkey Services provided by dormakaba USA shall be subject to the terms and conditions of the Best Masterkey Service Order Acknowledgment which shall be provided upon acceptance of the order for Masterkey Services.

B. BEST BESTCODE:

dormakaba USA may, in its sole discretion, make available its BESTCode masterkey code management tool to select Authorized Distributors that meet certain training and certification requirements. If offered, BESTCode will be made available for an annual subscription fee as outlined in the Best pricing catalog. All codes made available to Authorized Distributors in the BESTCode system shall be subject to the BESTCode User License Agreement and will be provided in accordance with this Policy. The BESTCode masterkey code management tool is not available for use with Commercial Hardware products.

III. FORMS

For a copy of the following forms please contact the dormakaba USA End User Consultant.

- End User Information and Code Release Agreement
- Best Patented Masterkey System Distributor Agreement Addendum (Exhibit B)
- Best Patented Masterkey System Security Authorization Form
- Best Patented Key Systems Security Procedure
- Best Patented Masterkey System Exclusive Keyway Addendum
- Best Patented Masterkey System End User Specific Distributor Agreement Addendum (Exhibit D)

dormakaba USA reserves the right to change, modify or update this Policy at any time, in its sole discretion.

dormakaba

Cylinders keys & keying

Keying options | Key stamping

Keying options

Order	Description	Qty	List price
KD	Keyed Different	1	NC
KA	Keyed Alike	1	NC
МК	Master Keyed (One Level Only)	1	19.00
СК	Construction Keyed (AKA as Protecto Keying)	1	19.00
СМК	Construction & Master Keyed	1	19.00
MAIS	Maison Keyed / Cross Keyed	1	19.00
GMK	Grand Master Keyed	1	19.00
GGMK	Great Grand Master Keyed	1	19.00

Key stamping options

Order	Description	Qty	List price
VCKO	No bitting or keyset stamping on keys	1	NC
VCK1	Visual Key Stamping (Keys Only)	1	NC
VCK2	Special Key Stamping (Other than standard symbols)	1	7.30
VCK3	Visual Key Control (Cylinder Face Only - Levers and Deadbolts)	1	7.30
VCK4	Visual Key Control (Keys & Cylinder Face)	1	14.00
DND	Keys stamped with "Do Not Duplicate"	1	NC
CKC2	Concealed Key Control (Cylinders & VKC Keys)	1	14.00
СКСЗ	Concealed Key Control (Cylinders Only)	1	14.00

- Maximum Characters: Keys - 6 Cylinder Face - 4 CKC Cylinders - 6

Cylinders keys & keying

Key blanks

Key blanks (sold in quantities of 50)

Description	Each	Service part #	List price
o-Pin key blanks			
Kwikset KW 6-Pin Blank (Embossed One Side)	1	6AQ1KW16	3.00
Weiser WE 6-Pin Blank (Embossed One Side)	1	6AQ1WE16	3.00
Schlage SC 6-Pin Blank (Embossed One Side)	1	6AQ1SC16	3.00
Sargent LA 6-Pin Blank (Ilco Standard Bow)	1	6AQ1LA16	3.00
Yale GA 6-Pin Blank (Ilco Standard Bow)	1	6AQ1GA16	3.00
BF 6-Pin Blank (Ilco Bow, Do Not Duplicate)	1	6AQ1BF16DND	3.00
Kwikset KW 6-Pin Blank (Embossed One Side, Do Not Duplicate)	1	6AQ1KW16DND	3.00
Weiser WE 6-Pin Blank (Embossed One Side, Do Not Duplicate)	1	6AQ1WE16DND	3.00
Schlage SC 6-Pin Blank (Embossed One Side, Do Not Duplicate)	1	6AQ1SC16DND	3.00
-Pin key blanks			
Kwikset KW 5-Pin Blank (Embossed One Side)	1	6AQ1KW15	3.00
Kwikset KW 5-Pin Blank for QDB288 Control Cylinder	1	6AQ2KW15	3.00
Weiser WE 5-Pin Blank (Embossed One Side)	1	6AQ1WE15	3.00
Schlage SC 5-Pin Blank (Embossed One Side)	1	6AQ1SC15	3.00
Kwikset KW 5-Pin Blank (Embossed One Side, Do Not Duplicate)	1	6AQ1KW15DND	3.00
Weiser WE 5-Pin Blank (Embossed One Side, Do Not Duplicate)	1	6AQ1WE15DND	3.00

1

6AQ1SC15DND

* Key blanks sold in quantities of 50.

Schlage SC 5-Pin Blank (Embossed One Side, Do Not Duplicate)

3.00

Cylinders keys & keying

Cut keys

Cut keys

Description	Qty	Part #	List price
6-Pin cut keys			
BF 6-Pin Cut Key (Embossed One Side)	1	6AQ1BF26	7.40
BF 6-Pin Cut Key (Embossed One Side, Master Key)	1	6AQ3BF26	7.40
Kwikset KW 6-Pin Cut Key (Embossed One Side)	1	6AQ1KW26	7.40
Kwikset KW 6-Pin Cut Key (Embossed One Side, Master Key)	1	6AQ3KW26	7.40
Weiser WE 6-Pin Cut Key (Embossed One Side)	1	6AQ1WE26	7.4C
Weiser WE 6-Pin Cut Key (Embossed One Side, Master Key)	1	6AQ3WE26	7.40
Schlage SC 6-Pin Cut Key (Embossed One Side)	1	6AQ1SC26	7.40
Schlage SC 6-Pin Cut Key (Embossed One Side, Master Key)	1	6AQ3SC26	7.40
Sargent LA 6-Pin Cut Key (Ilco Standard Bow)	1	6AQ1LA26	7.40
Sargent LA 6-Pin Cut Key (Ilco Standard Bow, Master Key)	1	6AQ3LA26	7.40
Yale GA 6-Pin Cut Key (Ilco Standard Bow)	1	6AQ1GA26	7.40
Yale GA 6-Pin Cut Key (Ilco Standard Bow, Master Key)	1	6AQ3GA26	7.40
BF 6-Pin Cut Key (Embossed One Side, Do Not Duplicate)	1	6AQ1BF26DND	7.40
Kwikset KW 6-Pin Cut Key (Embossed One Side, Do Not Duplicate)	1	6AQ1KW26DND	7.40
Weiser WE 6-Pin Cut Key (Embossed One Side, Do Not Duplicate)	1	6AQ1WE26DND	7.40
Schlage SC 6-Pin Cut Key (Embossed One Side, Do Not Duplicate)	1	6AQ1SC26DND	7.40

5-Pin cut keys

Kwikset KW 5-Pin Cut Key (Embossed One Side)	1	6AQ1KW25	7.40
Kwikset KW 5-Pin Cut Key (Embossed One Side, Master Key)	1	6AQ3KW25	7.40
Kwikset KW 5-Pin Cut Key for QDB288 Control Cylinder	1	6AQ2KW25	7.40
Weiser WE 5-Pin Cut Key (Embossed One Side)	1	6AQ1WE25	7.40
Weiser WE 5-Pin Cut Key (Embossed One Side, Master Key)	1	6AQ3WE25	7.40
Schlage SC 5-Pin Cut Key (Embossed One Side)	1	6AQ1SC25	7.40
Schlage SC 5-Pin Cut Key (Embossed One Side, Master Key)	1	6AQ3SC25	7.40

 * All cut keys require specification of keyway and key combination.

* When being ordered separate from product Master Keys, Top Level Masters, and Do Not Duplicate Keys require Signature Authority.

* Builder key orders get 10 builder keys at no charge.

* Master key orders get 1 master key at no charge.

Cylinders keys & keying

Uncombinated SFIC cores & key blanks

How to order

Uncombinated cores (SFIC)

7CS	7	А	1	626	
Core type	Lock body	Keyway	Combinating code	Finish	Price
7CS - SFIC	6 - 6-pin 7 – 7-pin	Designate specific keyway (A, D, E, etc.)	1 - Uncombinated	626 – Satin Chrome 606 – Satin Brass 613 – Oil Rubbed Bronze	\$38.00

How to order

Combinated cores (SFIC)

6CS	7	BF	2	626	
Core type	Lock body	Keyway	Combinating code	Finish	List price
6CS - SFIC	6- 6-pin 7 - 7-pin	BF - BEST F	2 - Combinated	605 626 690	\$55.00

How to order 6-7 Pin SFIC Key blanks

7AS	1	А	1		
Series	Key type	Keyway	Cut code	Key stamp	Price
7AS - Standard	1 - Blank	Designate specific keyway (A, D, E, etc.)	1 - Blank	KS915 x KS800 – DUPLICATION PROHIBITED with stars on Front and a blank back - Standard	\$2.90

NOTES:

Consult factory for lead times.

7CS packaged in mulitples of 50 cores and 7AS packaged in multiples of 100 keys. A 10% broken box service fee applies unless total order exceeds \$5,000.

Cylinders keys & keying

Cylinder options

How to order

Key-in-lever and deadbolt cylinders

6EQ	D	6	BF	2	626	QDB180	CC
Cylinder type	Cylinder type	Lock body	Keyway	Combinating code	Finish	Tailpiece	Options
6EQ – Standard Cylinder	L – Key in Lever D – Deadbolt	5 - 5-pin 6 – 6-pin	KW – Kwikset WE – Weiser SC – Schlage C GA – Yale LA – Sargent	2 – Combinated 5 – Zero Bitted	606 626	Must specify Series/ Function	CC – Constuction

Keyway	Price with lock	Service part list price		
KW - Kwikset				
WE - Weiser	NC	\$32.00		
SC - Schlage C				
GA - Yale		¢ (F O O		
LA - Sargent	NC	\$65.00		

How to order

Mortise and rim cylinders

6EQ	М	6	KW	2	626	E	118	CC
Cylinder type	Cylinder type	Lock body	Keyway	Combinating code	Finish	Cam	Length	Options
6EQ – Standard Cylinder	M – Mortise R – Rim	5 – 5-pin 6 – 6-pin	KW – Kwikset WE – Weiser SC – Schlage C GA – Yale LA – Sargent	2 – Combinated 5 – Zero Bitted	606 613 626	For Mortise Cylinders: M – Cloverleaf Cam E – Straight Cam A – Adams Rite Cam	118 - 1-1/8" 138 - 1-3/8"	CC – Constuction

Keyway	Price with lock	Service part list price	NOTES			
KW - Kwikset			M – Cloverleaf Cam 1-1/8" is standard for QMS/QME QML Mortise locks. 1-3/8" is available for thick doors.			
WE - Weiser		\$67.00	E – Straight Cam 1-1/8" is standard for QED exit			
SC - Schlage C	NC		devices and QET trims that use mortise cylinders.			
GA - Yale	NC		Refer to BEST Cylinders (1E) when SFIC mortise cylinders are required.			
LA - Sargent			For all cylinders, consult factory for lead times.			

Cylinders keys & keying

Cylinder parts

Cylinder parts

	Description	Series	Service part #	List price
	Cylinder Locking Pin	All	8Q00209	1.70
	Cylinder Locking Cap	All	8Q00210	2.40
and the second state	Cylinder Locking Spring	All	8Q00211	1.70
	Tailpiece QCL1 50/QCL1 70 - Entry/Storeroom	QCL100	8Q00069	3.40
	Tailpiece QCL160 - Classroom (all keyways except KW)	QCL100	8Q00070	3.40
	Tailpiece QCL160 - Classroom (KW keyway only)	QCL100	8Q00071	3.40
PIP .	Cylinder Plug Holder QCL100 Series	QCL100	8Q00065	2.40
	Tailpiece QCL250/QCL270/QCl250 - Entry/Storeroom/Interconnect	QCL200/QCI200	8Q00072	3.40
	Tailpiece QCL260 - Classroom	QCL200	8Q00074	3.40
I N	SFIC Tailpiece QCL200 Series	QCL200	8Q00302	3.30
AD	Cylinder Plug Holder QCL200 Series	QCL200	8Q00066	2.40
	Tailpiece QCI200 Series Interconnect Deadbolt	QCI200	8Q00076	3.40

Cylinders keys & keying

Cylinder parts

Cylinder parts (continued)

	Description	Series	Service part #	List price
	Tailpiece QTL200/QRT300 Series	QTL200/QRT300	8Q00073	3.40
-	Cylinder Plug Holder for QTL200 Series - Summit Style	QTL200	8Q00067	2.60
	Cylinder Plug Holder for QTL200 Series - Sierra Style	QTL200	8Q00068	2.60
	Tailpiece QDB100/QDB200 Series Single Cylinder	QDB100/QDB200	8Q00083	3.40
	Tailpiece QDB100/QDB200 Series Double Cylinder (QTY 2)	QDB100/QDB200	8Q00085	3.40
(O)	Thick door kit - Tailpiece for QDB100/QDB200 Series Single Cylinder (1-3/4" - 2-1/4")	QDB100/QDB200	8Q00084	3.40
	Cylinder Screw QDB100/QDB200 Series	QDB100/QDB200	8000086	3.40
	Standard Cam for Mortise Cylinder	Mortise Cylinders	8Q00119	5.80
	Cam Mounting Screws for Mortise Cylinders (QTY 2)	Mortise Cylinders	8Q00118	2.00
	Rim Cylinder Tailpiece	RimCylinders	8Q00140	3.40
	Rim Cylinder Tailpiece For Thick Doors	RimCylinders	8Q00480	3.40
ß	Cloverleaf Mortise Cam	Mortise	8Q01084	2.40
	Adams Rite Cam		8Q00571	2.40

Cylindrical locksets | Grade 1 | Heavy duty

QCL100 Series

20	Single D	Jmm	ıy		A	dded f	funct	ions								
30	Passage				92	2	Elect	ronica	lly Locke	ed (fail safe)						
35	Commur	nicat	ing		93	3	Elect	ronica	lly Locke	ed SFIC (fail s	afe)					
40	Privacy				94	+	Electronically Unlocked (fail secure)									
50	Entry/Of	fice			95	5	Elect	ronica	lly Unloc	ked SFIC (fai	l secure)					
51	Entry/Of	fice	SFIC													
54	Corridor															
55	Corridor	SFIC	2								BF	BES	T "F" SFIC			
60	Classroo	m									KW	Kwik	set "KW"			
61	Classroo	m Sl	FIC			605	5 E	Bright E	Brass		WE	Weis	ser "E"			
68	Classroo	m Se	ecurity			613	C	Dil Rub	bed Bro	nze	SC	Schl	age "C"			
69	Classroo	m Se	ecurity SF	IC		619	9	Satin N	ickel		GA	Yale	"GA"			
70	Storeroo	m				625	E	Bright (Chrome		LA	Sarg	ent "LA"			
71	Storeroo	m Sl	FIC			626	5	Satin C	hrome		LC	Less	Cylinder			
				B	ase part	num	ber						4	Addition	al options	_
<u> </u>			. .				I	1.4			12 .		irricane	-	Request To	
Series	Functi	on	Design _	Finish	Latch		Strike	-	eyway _	# Of Pins	Keying		mpliant	Power	Exit	Finish
QCL1	71		E	626	S4	4	478S	В	F	6	KA	H		-	_	
	-					_					_			_		
	E	-	erra				78S			1-1/4" Strike	_			(625 Bright	Chrome
	M	-	ummit				8F			2-3/4" Strike	_					
	A	SIC	ate			N	OS	No St	rike		_		24V	: 24 Volt AC	C/DC	
													•····•	12 Volt AC	•••••••	
				QCL1	Latch tal	ble										
				FR4	Radius											
				FS4	Square	2-3/4	with	1 3/4 th	row		KD	Keyed	Different			
				NOL	No Lata	ch					KA	Keyed	Alike			
				R4	Radius	2-3/4						Specio	Il Keying			
				R8	Radius	2-3/8						- Cons	truction K	eyed		
				S4	Square	2-3/4						- Cons	truction M	laster Key	red	
				S5	Square	5					SK	- Mais	on Keyed			
				S8	Square	2-3/8	3					- Mast	er Keyed			
												- Gran	d Master H	Keyed		
												- Grea	t Grand M	aster Key	ed	

ZB

Zero Bitted

Example

If you ordered: QME160 E626 BF6 KD

You would get: Grade 1 Classroom Mortise Lock, Sierra Lever Escutcheon Trim, Satin Chrome, SFIC "F" Keyway, Keyed Different.

Cylindrical locksets | Grade 1 | Heavy duty

QCL100 Series

Sierra (E)

Available in: 605, 613, 619, 625, 626 Privacy Split Available in: 626x625*



Summit (M)

Available in: 605, 613, 619, 625, 626 Privacy Split Available in: 626x625*



Slate (A)

Available in: 605, 613, 619, 625, 626 Privacy Split Available in: 626x625*



Model/Series	Functions	Style	Case qty	List price		
				626	605, 613, 619, 625	
QCL120	Half Dummy	E/M/A	12	156.00	161.00	
QCL130	Passage	E/M/A	6	302.00	312.00	
QCL135	Communicating	E/M/A	6	341.00	351.00	
QCL140*	Privacy	E/M/A	6	365.00	375.00	
QCL150	Entrance/Office	E/M/A	6	418.00	428.00	
QCL151	Entrance/Office SFIC	E/M/A	6	473.00	483.00	
QCL154	Corridor	E/M/A	6	418.00	428.00	
QCL155	Corridor SFIC	E/M/A	6	473.00	483.00	
QCL160	Classroom	E/M/A	6	418.00	428.00	
QCL161	Classroom SFIC	E/M/A	6	473.00	483.00	
QCL168	Classroom Security	E/M/A	6	450.00	460.00	
QCL169	Classroom Security SFIC	E/M/A	6	505.00	515.00	
QCL170	Storeroom	E/M/A	6	418.00	428.00	
QCL171	Storeroom SFIC	E/M/A	6	473.00	483.00	

Options		Add
н	Hurricane Compliant	6.80

NOTES:

 $^{\ast}\mbox{Privacy split finishes}$ are priced at the highest finish price.

Cylindrical locksets | Grade 1 | Heavy duty

QCL100 Series | Electrified options (Consult factory for lead times)



Model #	Description	List price		
		626	605, 613, 619, 625	
QCL192	_ Electronically locked (fail safe). Outside lever continuously locked electrically. Unlocked by key outside, by switch, or by power failure. Inside always free for immediate egress.		858.00	
QCL193 (SFIC)			922.00	
QCL194	Electronically unlocked (fail secure). Outside lever continuously locked until unlocked by key or	843.00	858.00	
QCL195 (SFIC)	electric current. Inside always free for immediate egress.		922.00	
QCL170X	Request to exit. Switch monitors inside lever rotation. Incorporates into alarm systems or in		803.00	
QCL171X(SFIC)	conjunction with an electromagnet.	850.00	866.00	
QCL192X	Electronically locked (fail safe) with request to exit. Outside lever continuously locked electrically.	1,152.00	1,168.00	
QCL193X(SCFIC)	 Unlocked by key outside, by switch, or by power failure. Inside always free for immediate egress. Ability to tie into alarm systems. 		1,231.00	
QCL194X	Electronically unlocked (fail secure) with request to exit. Outside lever continuously locked until	1,152.00	1,168.00	
QCL195X(SCFIC)	unlocked by key or electric current. Inside always free for immediate egress. Ability to tie into alarm systems.	1,214.00	1,231.00	
8Q00314	ail Safe / Fail Secure 24VDC Power Supply		1,019.00	

Electrified product specifications

- Consult Factory for lead times.
- Electrification prices should be added to list price of lock.
- Standard door prep.
- Deadlocking latch.
- Key override allows key to retract latchbolt momentarily on electronically locked models.
- Inside lever always free for immediate egress.
- Continuous duty solenoids.
- Tie into alarm systems and electromagnetic locks.
- 12V AC/DC with .250 amp current. 24V AC/DC with .150 amp current.
- Specify voltage when ordering.
- Lifetime warranty on lock body; 1 year warranty on electric components.
- Uses power supply 8Q00314.
- Warranty: 1 Year Electrical.

Power supply specifications

- Consult Factory for lead times.
- Provides power for fail safe or fail secure locking devices.
- UL listed, US & Canada, Class 2.
- Filtered and regulated 24DC constant voltage.
- 2 AMP load capacity.
- Over voltage/short circuit protection.
- Surge suppression for locking devices.
- Interface relay to isolate the locking device current from the control switch.
- Auxilliary 24VDC constant voltage for powering stand alone devices such as keypads, motion detectors, status indicators, etc.
- Field terminal block set at 45° for ease of installation.
- Can power up to 12 24V Cylindrical fail safe/ fail secure levers refer to installation manual for additional details.

Cylindrical locksets | Grade 1 | Heavy duty

QCL100 Series | Latch options (Specify finish)

Order # With Lock	Description	Service part #	Price with lock	Service part list price
----------------------	-------------	----------------	-----------------	----------------------------

1 -1/8" X 2 -1/4" Face plate, 1" housing diameter, grade 1, UL (wide face)

Grade 1 - Deadlatch	S4	2-3/4" dead latch - square corner	8Q00172	NC	18.00
-	54	2-3/4" dead latch - square corner - corridor function	8Q00574	NC	18.00
	R4	2-3/4" dead latch - radius corner	8Q00171	NC	18.00
\sim	К4	2-3/4" dead latch - radius corner - corridor function	8Q00573	NC	18.00
	S8	2-3/8" dead latch - square corner	8Q00174	NC	18.00
A	58	2-3/8" dead latch - square corner - corridor function	8Q00576	NC	18.00
	R8	2-3/8" dead latch - radius corner	8Q00173	NC	18.00
Ť	ко	2-3/8"" dead latch - radius corner - corridor function	8Q00575	NC	18.00
	S5	5″ dead latch - square corner	8Q00175	Add 29.00	48.00
Grade 1 - Springlatch		5" spring latch privacy - square corner	8Q00180	Add 29.00	45.00
	S5	5″ spring latch passage - square corner	8Q00185	Add 29.00	45.00

1 -1/8" X 2 -1/4" Face plate, 1" housing diameter, grade 1, 3⁄4" throw, 3 hr UL

0	FS4	2-3/4" dead latch - square corner, 3/4" throw	8Q00438	Add 124.00	139.00
	FR4	2-3/4" dead latch - radius corner, 3/4" throw	8Q00437	Add 124.00	139.00

No latch

NOL No Latch	Deduct 15.30
--------------	--------------

Cylindrical locksets | Grade 1 | Heavy duty

QCL100 Series | Strike options (Specify finish)

Order # with lock		Description	Service part #	Price with lock	Service part list price
	118 F	1-1/8″ x 2-3/4″ T-Strike (Does not include screws. Screwpack 8Q00058)	8Q00165	NC	6.20
	478S	4 7/8″ x 1-1/4″ ANSI Strike (Does not include screws. Screwpack 8Q00058)	8Q00166	NC	9.60

Less cylinder		List price
	Less Cylinder	Deduct 21.00
LC	Less SFIC Cylinder	Deduct 55.00

Cylindrical locksets | Grade 1 | Heavy duty

QCL100 Series | Other parts & screw packs

	Description	Service Part #	Service Part List Price
	Installation Jig for Cylindrical Levers	8Q00075	17.00
	Tailpiece QCL150/QCL170 - Entry/Storeroom	8Q00069	3.40
	Tailpiece QCL160 - Classroom (all keyways except KW)	8Q00070	3.40
	Tailpiece QCL160 - Classroom (KW keyway only)	8Q00071	3.40
AP	Cylinder Plug Holder QCL100 Series	8Q00065	2.40
	Screw Pack for QCL100 Series Dummy (Specify finish)	8Q00056	2.40
	Screw Pack for QCL100 Series (Specify finish)	8Q00057	3.40
	Screw Pack for T-Strike (Specify finish)	8Q00058	2.50
Ø	Trim Ring for Cylindrical Locks (Shims Lock off door approximately 1/8") (Available in 605, 613, 619, 626)	8Q00221	30.00

Cylindrical locksets | Grade 2 | Standard duty

QCL 200 Series

20	Sir	igle Dur	nmy														
30	Pa	ssage															
35	Со	mmuni	cating														
40	Pri	vacy															
50	En	try/Off	ice														
51	En	try/Off	ice SFI	C								BF	B	EST "F" SFIC			
54	Со	rridor										КW	Κv	vikset "KW"			
55	Со	rridor S	FIC		605	В	right Bro	ass				WE	W	'eiser "E"			
60	Clo	assroom	า		613	0	il Rubbe	ed Bro	nze			SC	Sc	chlage "C"			
61	Clo	assroom	n SFIC		619	S	atin Nicl	kel				GA	Yc	ile "GA"			
70	Ste	oreroon	٦		625	В	Bright Chrome				- 1	LA	Sargent "LA"				
71	Ste	oreroon	n SFIC		626	Satin Chrome					LC Less Cylinder						
						•											
						_	_										
						В	ase Pa	rt Nu	Jmber								Add
Series	5	Funct	ion	Design	Finish		Latch		Strike		Кеу	/way		# of Pins	Keying		Hurrio Comp
QCL2		71		E	626		S4	·	478S		BF			6	KA		Н
0.012				_	020									-			
																	_
			E	Sierra					478S	ANSI	4-7/	′8" x 1-1	1/4'	' Strike		613	Oil F
			Μ	Summit					118F	ANSI	1-1/	8" x 2-3	3/4	" Strike		625	Brig
			А	Slate					FLS	Full L	ip S	quare (Cor	ner Strike			
									FLR	Full L	_ip 1/	′4" Rad	ius	Corner Strike			
									NOS	No St	trike						

	1	Hurricane Compliant	2nd Finish					
	I	Н	625					
13	Oil Rubbed Bronze							
25	5 Bright Chrome							

:	
KD	Keyed Different
КА	Keyed Alike
SK	Special Keying
	-Construction Keyed
	-Construction Master Keyed
	-Maison Keyed
	-Master Keyed
	-Grand Master Keyed
	-Great Grand Master Keyed
ZB	Zero Bitted

QCL2 Latch Table FR4 Radius 2-3/4 with 3/4 throw Square 2-3/4 with 3/4 throw FS4 NOL No Latch NR4 Narrow Radius 2-3/4 NR8 Narrow Radius 2-3/8 NS4 Narrow Square 2-3/4 NS8 Narrow Square 2-3/8 R4 Radius 2-3/4 R8 Radius 2-3/8 S3 Square 3-3/4 S4 Square 2-3/4 S5 Square 5 S8 Square 2-3/8

Example

If you ordered: QCL271 E626 S4 478S BF6 KA H 625

You would get: Grade 2 Hurricane Compliant Cylindrical Storeroom Lock, Sierra Lever, Satin Chrome x Bright Chrome, 2 3/4" Deadlatch Square, ANSI 47/8" x 11/4" Strike, BEST "F" SFIC Keyway, Keyed Alike.

Cylindrical locksets | Grade 2 | Standard duty

QCL200 Series

Sierra (E)

Available in: 605, 613, 619, 625, 626 Privacy Split Available in: 626x625, 626x613*



Summit (M)

Available in: 605, 613, 619, 625, 626 Privacy Split Available in: 626x625, 626x613*



Slate (A)

Available in: 605, 613, 619, 625, 626 Privacy Split Available in: 626x625, 626x613*



Model / Series	Functions	Style	Case qty	List price	
				626	605, 613, 619, 625
QCL220	Half Dummy	E/M/A	12	86.00	91.00
QCL230	Passage	E/M/A	6	172.00	182.00
QCL235	Communicating	E/M/A	6	182.00	192.00
QCL240*	Privacy	E/M/A	6	182.00	192.00
QCL250	Entrance/Office	E/M/A	6	213.00	223.00
QCL251	Entrance/Office SFIC	E/M/A	6	268.00	278.00
QCL254	Corridor	E/M/A	6	213.00	223.00
QCL255	Corridor SFIC	E/M/A	6	268.00	278.00
QCL260	Classroom	E/M/A	6	213.00	223.00
QCL261	Classroom SFIC	E / M / A	6	268.00	278.00
QCL270	Storeroom	E / M / A	6	213.00	223.00
QCL271	Storeroom SFIC	E / M / A	6	268.00	278.00

Less cylinder		List price
10	Less Cylinder	Deduct 21.00
LC	Less SFIC Cylinder	Deduct 55.00

Options		Add
н	Hurricane Compliant	5.00

Cylindrical locksets | Grade 2 | Standard duty

QCL200 Series | Latch options (Specify finish)

Order #	Description	Service	Price With	Service Part
With Lock		Part #	Lock	List Price

11/8" X 21/4" Face plate, 7/8" housing diameter, grade 2, UL (wide face)

Grade 2 - Deadlatch	S4	2-3/4" dead latch - square corner	8Q00187	NC	12.00
	54	2-3/4" dead latch - square corner - corridor function	8Q00578	NC	12.00
	D/	2-3/4" dead latch - radius corner	8Q00186	NC	12.00
	R4	2-3/4" dead latch - radius corner- corridor function	8Q00577	NC	12.00
	S8	2-3/8" dead latch - square corner	8Q00189	NC	12.00
AA		2-3/8" dead latch - square corner - corridor function	8Q00580	NC	12.00
	R8	2-3/8" dead latch - radius corner	8Q00188	NC	12.00
		2-3/8" dead latch - radius corner - corridor function	8Q00579	NC	12.00
	S3	3-3/4" dead latch - square corner	8Q00190	Add 21.00	33.00
	S5	5″ dead latch - square corner	8Q00191	Add 24.00	40.00

1" X 2 1/4" Face plate, 7/8" housing diameter, grade 2, UL (narrow face)

Grade 2 - Deadlatch	NS4	2-3/4″ dead latch - square corner	8Q00231	NC	12.00
	NR4	2-3/4" dead latch - radius corner	8Q00230	NC	12.00
	NS8	2-3/8" dead latch - square corner	8Q00233	NC	12.00
O	NR8	2-3/8" dead latch - radius corner	8Q00232	NC	12.00

11/8" X 21/4" Face plate, 1" housing diameter, grade 1,3/4" throw, 3 HR UL

FS4	2-3/4" dead latch, square corner, 3/4" throw	8Q00438	Add 124.00	139.00
FR4	2-3/4" dead latch, radius corner, 3/4" throw	8Q00437	Add 124.00	139.00

Wide face latch filler

0	Wide face latch adaptor plate (converts 1" latch face plate to 1-1/8")	8Q00217	N/A	1.90
[]				

No latch

NOL No Latch	Deduct 8.60
--------------	-------------

Cylindrical locksets | Grade 2 | Standard duty

QCL200 Series | Strike options (Specify finish)

Order # with lock		Description	Service part #	Price with lock	Service part list price
0	118 F	2-3/4" x 1-1/8" T-Strike (Does not include screws. Screwpack 8Q00058)	8Q00165	NC	6.20
000	478S	4-7/8" x 1-1/4" ANSI Strike (Does not include screws. Screwpack 8Q00058)	8Q00166	NC	9.60
	FLR	2-1/4" Full Lip Round Corner Strike UL	8Q00241	NC	5.70
	FLS	2-1/4″ Full Lip Square Corner Strike UL	8Q00240	NC	5.70

No strike

NOS	No Strike	Deduct 4.90
-----	-----------	-------------

Cylindrical locksets | Grade 2 | Standard duty

QCL200 Series | Other parts & screw packs

	Description	Service part #	Service part list price
	Installation Jig for Cylindrical Levers	8Q00075	17.00
	Tailpiece QCL250/QCL270 - Entry/Storeroom	8Q00072	3.40
	Tailpiece QCL260 - Classroom	8Q00074	3.40
I N	SFIC Tailpiece for QCL200 Series	8Q00302	3.30
AA	Cylinder Plug Holder QCL200 Series	8Q00066	2.40
	Screw Pack & Tailpiece SFIC for QCL200 Series (Specify finish)	8Q00064	4.80
	Screw Pack for QCL200 Series Dummy (Specify finish)	8Q00059	2.50
	Screw Pack for QCL200 Series (Specify finish)	8Q00061	3.40
	Screw Pack for T-Strike (Specify finish)	8Q00058	2.50
Ø	Trim Ring for Cylindrical Locks (Shims Lock off door approximately 1/8″) (Available in 605, 613, 619, 626)	8Q00221	30.00

Interconnected locks | Grade 2 | Standard duty

QCI200 Series

30 9	Single-Locking (Pas	sage Lever)							BF	BEST "	F" SFI	С	
31 5	Single-Locking SFIC	C (Passage Lever)							SMT	Smartl	Key*		
50 [Double-Locking (En	try Lever)							KW	Kwikse	t "KW'		
51 [Double-Locking SFI	C (Entry Lever)							WE	Weiser	"E"		
85 I	Indicator (Passage I	Lever)							SC	Schlag	e "C"		
			605	Bright	Brass				GA	Yale "G	A"		
			613	Oil Ru	bbed Bronz	e			LA	Sargen	t "LA"		
			619	Satin	Nickel				LC	Less Cy	linder		
			626	Satin	Chrome			-					
				Bas	se part nu	umber							
Series	Function	Design	Finish		Latch	S	Strike		Keywc	ıy	# Of	Pins	Keying
QCI2	31	E	626		NR4	1	18F		BF		6		KD
	E	Sierra								KD	Кеуе	d Different	5
	N	1 Summit								KA	Кеуе	d Alike	
	А	Slate								SK	Speci	ial Keying	
											-Con	struction k	Keyed
	Order w/lock	Lever & deadbolt lat	tch								-Con	struction N	Aaster Keyed
	NR4	Narrow Radius 2-3/4	-3/4								-Mais	son Keyed	
	NS4	Narrow Square 2-3/	2-3/4								-Mas	ter Keyed	
	NS8	Narrow Square 2-3/	′8								-Grar	nd Master	Keyed
	R4	Radius 2-3/4									-Grea	at Grand N	laster Keyed
	S4	Square 2-3/4								ZB	Zero	Bitted	
	S8	Square 2-3/8											
	Order w/lock	Lever latch	Dec	adbolt la	tch								
	NR8	Narrow Radius 2-3/8	8 Nai	row Rad	lius 2-3/4								
	R8	Radius 2-3/8	Rad	dius 2-3/4	, +			ler w/lock		ever stri	ке	Deadbolt	strike
							118			8F		DBS	
							478			78S		DBS	
							FLS			_S		DBS	
NOTES:		220 function only					FLR		_	_R		DBS	
SmartK	ey available on QCI	230 TUNCTION ONLY					FLS		_	_S		FLS	
							FLR	<2	F	_R		FLR	

Example

If you ordered: QCI231 E626 NR4 118F BF6 KD

You would get: Grade 2 Interconnect Single SFIC Lock, Sierra Lever, Satin Chrome, 2-3/4" Narrow Radius Latches, "T" Strike with Standard Deadbolt Strike, BEST "F" SFIC Keyway, Keyed Different.

No Strikes

NOS

dormakaba

Interconnected locks | Grade 2 | Standard duty

QCI200 Series

Sierra (E) Summit (M) Slate (A) Available in: 605, 613, 619, 626 Available in: 605, 613, 619, 626 Available in: 605, 613, 619, 626

Model/Series	Functions	Style	Case qty	List	price
				626	605, 613, 619
QCI230	Single Locking (Passage Lever)	E/M/A	6	380.00	394.00
QCI231	Single Locking SFIC (Passage Lever)	E/M/A	6	411.00	428.00
QCI250	Double Locking (Entry Lever)	E/M/A	6	423.00	435.00
QCI251	Double Locking SFIC	E/M/A	6	536.00	554.00
QCI285	Indicator	E/M/A	6	426.00	441.00

Less cylinder		List price
	Less Cylinder	Deduct 21.00
LC	Less SFIC Cylinder	Deduct 55.00

Order w/ lock	Description	w/ lock
FT	QCI200 Exterior Escutcheon Trim	Add 32.00

NOTES: SmartKey Available on QCI230 Functions only. Consult factory for lead times on 605 finish.

Interconnected locks | Grade 2 | Standard duty

QCI200 Series | Latch combinations (Specify finish)

Order # with lock		Lever latch	Deadbolt latch	Price with lock
	S4	2-3/4" dead latch, square corner, 1-1/8" Face	2-3/4" bolt latch, square corner, 1-1/8" Face	NC
	R4	2-3/4" dead latch, radius corner, 1-1/8" Face	2-3/4" bolt latch, radius corner, 1-1/8" Face	NC
	S8	2-3/8" dead latch, square corner, 1-1/8" Face	2-3/8" bolt latch, square corner, 1-1/8" Face	NC
All QCI Series	R8	2-3/8" dead latch, radius corner, 1-1/8" Face	2-3/8" bolt latch, radius corner, 1-1/8" Face	NC
All QCI Series	NS4	2-3/4" dead latch, square corner, 1" Face	2-3/4" bolt latch, square corner, 1" Face	NC
	NR4	2-3/4" dead latch, radius corner, 1 " Face	2-3/4" bolt latch, radius corner, 1" Face	NC
	NS8	2-3/8" dead latch, square corner, 1" Face	2-3/8" bolt latch, square corner, 1" Face	NC
	NR8	2-3/8" dead latch, radius corner, 1" Face	2-3/8" bolt latch, radius corner, 1" Face	NC

No Latch

NOL	No Latch (Lever & Deadbolt)	Deduct 26.00
-----	-----------------------------	--------------

QCI200 Series | Latch options (Specify finish)

Order as parts only	Description	Service part #	Service part list price

1 -1/8" X 2 -1/4" Face plate, 7/8" housing diameter, grade 2, UL (wide face)

Grade 2 - Deadlatch	S4	2-3/4" dead latch - square corner	8Q00187	12.00
	R4	2-3/4" dead latch - radius corner	8Q00186	12.00
	S8	2-3/8" dead latch - square corner	8Q00189	12.00
	R8	2-3/8" dead latch - radius corner	8Q00188	12.00

1"X 2-1/4" Narrow face plate, 7/8" housing diameter, grade 2, UL (narrow face)

Grade 2 - Deadlatch	NS4	2 3/4" spring latch passage - square corner	8Q00223	12.00
	NR4	2 3/4" spring latch passage - radius corner	8Q00222	12.00
- De	NS8	2 3/8" spring latch passage - square corner	8Q00225	12.00
1 e	NR8	2 3/8" spring latch passage - radius corner	8Q00224	12.00
	NS4	2-3/4" dead latch - square corner	8Q00231	12.00
	NR4	2-3/4" dead latch - radius corner	8Q00230	12.00
	NS8	2-3/8" dead latch - square corner	8Q00233	12.00
	NR8	2-3/8" dead latch - radius corner	8Q00232	12.00

Interconnected locks | Grade 2 | Standard duty

QCI200 Series | Deadbolt options (Specify finish)

Order as parts only	Description	Service part #	Service part list price

Deadbolt: 1 -1/8" x 2 -1/4" Face plate, deadbolt, UL (wide face)

Grade 2- Deadbolt	S4	2-3/4" deadbolt - square corner	8Q00170	17.00
	R4	2-3/4" deadbolt - radius corner	8Q00169	17.00
	S8	2-3/8″ deadbolt - square corner	8Q00168	17.00
Grade 2 - Boltlatch	R8	2-3/8" deadbolt - radius corner	8Q00167	17.00

Deadbolt: 1" x 2 -1/4" Face plate, deadbolt, UL (narrow face)

Grade 2- Deadbolt	NS4	2-3/4" deadbolt - square corner	8Q00442	21.00
	NR4	2-3/4" deadbolt - radius corner	8Q00441	21.00
	NS8	2-3/8" deadbolt - square corner	8Q00440	21.00
Grade 2 - Boltlatch	NR8	2-3/8" deadbolt - radius corner	8Q00439	21.00

Wide face latch filler

Wide face latch adaptor plate (converts 1″ latch face plate to 1-1/8″)	8Q00217	1.90

Interconnected locks | Grade 2 | Standard duty

QCI200 Series | Strike combinations (Specify finish)

Order # with lock	Lever latch	Deadbolt latch	Service part list price
118F	2-3/4" x 1-1/8" T-Strike	Standard Deadbolt Strike	NC
478S	ANSI 4-7/8" x 1-1/4" Strike	Standard Deadbolt Strike	Add 3.50
FLS	Full Lip Square Corner Strike	Standard Deadbolt Strike	NC
FLR	Full Lip Radius Corner Strike	Standard Deadbolt Strike	NC
FLS2	Full Lip Square Corner Strike	Full Lip Square Corner Strike	NC
FLR2	Full Lip Radius Corner Strike	Full Lip Radius Corner Strike	NC

No strike

Deduct 9.90		

Order as parts only		Description	Service part #	Service part list price
------------------------	--	-------------	-------------------	----------------------------

Lever

	118 F	2-3/4" x 1-1/8" T-Strike	8Q00165	6.20
	478S	ANSI 4-7/8" x 1-1/4" Strike	8Q00166	9.60
0	FLS	Full Lip Square Corner Strike	8Q00240	5.70
	FLR	Full Lip Radius Corner Strike	8Q00241	5.70

Deadbolt

000	DBS	2 3/4" x 1-1/8" Deadbolt Strike - Square	8Q00164	5.80
0	DBR	2-2/4" x 1-1/8" Deadbolt Strike - Radius	8Q00530	5.80
	478DS	ANSI 4-7/8" x 1-1/4" Deadbolt Strike	8Q00244	9.60
	FLS	2-1/4" Full Lip Square Corner Deadbolt Strike	8Q00317	5.80
	FLR	2-1/4" Full Lip Radius Corner Deadbolt Strike	8Q00316	5.80

Less cylinder		List price
LC	Less Cylinder	Deduct 21.00
	Less SFIC Cylinder	Deduct 55.00


Interconnected locks | Grade 2 | Standard duty

QCI200 Series | Other parts & screw parts

	Description	Service part #	Service part list price
	QCI200 Series deadbolt tailpiece	8Q00083	3.40
	Tailpiece QCI200 Series	8Q00072	3.40
	QCI200 Series outside escutcheon trim - 4' center to center (Specify finish)	8Q00303	30.00
NO IMAGE	QCI200 Series Screw Pack	8Q00304	3.40
NO IMAGE	QCI251 Screw Pack	8Q00305	3.40
NO IMAGE	QCI231 Screw Pack	8Q00306	3.40
NO IMAGE	QCI200 Series Door Thickness Adjustment Gauge	8Q00307	2.50
NO IMAGE	QCI200 Series IC Core Tailpiece	8Q00308	3.40
NO IMAGE	Indicator Emergency Key	8Q00531	3.00
	SmartKey Learn Tool	8Q00555	5.80
00	Spacer Set QCI200 on 1-3/8" thick door (Specify finish)	8Q00082	3.40

Tubular locksets | Grade 2 | Standard duty

QTL200 Series



Example

If you ordered: QTL271 E 626 SA FLR BF 6 KA H 625

You would get: Grade 2 Hurricane Compliant Tubular Storeroom SFIC Lock, Sierra Lever, Satin Chrome x Bright Chrome, Adjustable Square Latch, Full Lip 1/4" Radius Corner Strike, Standard "F" Keyway, Keyed Alike.

Tubular locksets | Grade 2 | Standard duty

QTL200 Series

Sierra (E)



Summit (M)

Available in: 605, 613, 619, 625, 626 Privacy Split Available in: 626x625*



Slate (A)

Available in: 605, 613, 619, 625, 626 Privacy Split Available in: 626x625*



Model/Series	Functions	Style	Case	List price	
			qty	626	605, 613, 619, 625
QTL220	Half Dummy	E/M/A	12	67.00	75.00
QTL230	Passage	E/M/A	10	131.00	146.00
QTL240*	Privacy	E/M/A	10	140.00	156.00
QTL250	Entry/Office	E/M/A	10	157.00	173.00
QTL251	Entry/Office SFIC	E/M/A	10	216.00	233.00
QTL260	Classroom	E/M/A	10	157.00	173.00
QTL261	Classroom SFIC	E/M/A	10	216.00	233.00
QTL270	Storeroom	E/M/A	10	157.00	173.00
QTL271	Storeroom SFIC	E/M/A	10	216.00	233.00

Less cylinder		List price
LC	Less Cylinder	Deduct 21.00
	Less SFIC Cylinder	Deduct 55.00

Options		Add
н	Hurricane Compliant	5.00

NOTES:

* Privacy split finishes are priced at the highest finish price.

Tubular locksets | Grade 2 | Standard duty

QTL200 Series | Latch options (Specify finish)

Order # With Lock	Description	Service part #	Price with lock	Service part list price

1" X 2 -1/4" Face plate, grade 2 tubular, UL (narrow face)

SA	Adjustable tubular dead latch, 1″ square corner face plate G2 UL	8Q00162	NC	15.00
RA	Adjustable tubular dead latch, 1″ radius corner face plate G2 UL	8Q00204	NC	15.00

Wide face latch filler

	Wide face latch adaptor plate (converts 1" latch face plate to 1-1/8")	8Q00217	N/A	1.90
<u> </u>				

No latch

NOL No Latch	Deduct 13.00
--------------	--------------

Tubular locksets | Grade 2 | Standard duty

QTL200 Series | Strike options (Specify finish)

Order # with lock		Description	Service part #	Price with lock	Service part list price
0	118 F	2-3/4" x 1-1/8" T-Strike (Does not include screws. Screwpack 8Q00058)	8Q00165	NC	6.20
0	478S	4-7/8" x 1-1/4" ANSI Strike (Does not include screws. Screwpack 8Q00058)	8Q00166	NC	9.60
	FLR	2-1/4" Full Lip Round Corner Strike UL	8Q00241	NC	5.70
	FLS	2-1/4" Full Lip Square Corner Strike UL	8Q00240	NC	5.70

No strike

NOS	No Strike	Deduct 4.90
-----	-----------	-------------

Tubular locksets | Grade 2 | Standard duty

QTL200 Series | Other parts & screw parts

	Description	Service part #	Service part list price
	Tailpiece QTL200 & QRT300 Series	8Q00073	3.40
F	Cylinder Plug Holder QTL200 Series - Summit Style	8Q00067	2.60
AB.	Cylinder Plug Holder QTL200 Series - Sierra Style	8Q00068	2.60
	Screw Pack for QTL200 Series (Specify Finish)	8Q00062	2.60
	Screw Pack for T-Strike (Specify Finish)	8Q00058	2.50
	Thick Door Pack for QTL200 Series (1-3/4" - 2") (Specify Finish)	8Q00063	2.60

Auxiliary deadbolts | Grade 1 | Heavy duty

QDB100 Series

80	Single (Cylinder							E	3F	BEST "F" S	SFIC		
81	Single (Cylinder	SFIC						ŀ	<w< td=""><td>Kwikset "k</td><td>W"</td><td></td><td></td></w<>	Kwikset "k	W"		
82	Double	Cylinder	r						١	NE	Weiser "E'	,		
83	Double	Cylinder	r SFIC						ç	SC	Schlage "C	2"		
86	Classro	om			605	Bright Bras	s		(ЭA	Yale "GA"			
87	Classro	om SFIC	2		613	Oil Rubbed	Bronze		L	_A	Sargent "l	_A''		
					619	Satin Nicke			L	_C	Less Cyline	der		
					625	Bright Chro	me							
					626	Satin Chror	ne							
						Deess		-						Additional options
						Base par	t numbe	r						Additional options
Sa	ries	Functi	<u></u>	Finish		Deadbolt	Strike	K	eywa	,	# of Pins	Ka	ying	Hurricane compliant
	DB1	81	on	626	1	S8	DBS		eywa; BF	Ý	6	KE	/ 0	H
		01		020										
							_							
			QDB	1 Dead	lbolt ta	ıble (new)	_					KD		Different
			NOL	No	Latch		_					KA	Keyed A	
			NR4	Nar	row Ro	adius 2-3/4	_						Special	
			NR8	Nar	row Ro	adius 2-3/8	_							ruction Keyed
			NS4	Nar	row Sc	quare 2-3/4	_							ruction Master Keyed
			NS8	Nar	row Sc	quare 2-3/8	_					SK		n Keyed
			R4	Rac	dius 2-3	/4	_							er Keyed
			R8	Rac	dius 2-3	/8	_							Master Keyed
			S4	Squ	uare 2-3	3/4	_						_	Grand Master Keyed
			S8	Squ	uare 2-3	3/8	_					ZB	Zero Bi	tted

478S	ANSI 4-7/8" x 1-1/4" Strike
DBS	Deadbolt Strike 1-1/8" x 2-3/4" Square
FLS	Full Lip Square Corner Strike
FLR	Full Lip 1/4" Radius Corner Strike
NOS	No Strike

Example

If you ordered: QDB281 626 S8 DBS BF 6 KD H

You would get: Grade 1 Single Cylinder SFIC Auxiliary Deadbolt, Satin Chrome, 23/8" Deadbolt Latch Square, Standard Deadbolt Strike, BEST "F" SFIC Keyway, Keyed Different, Hurricane Compliant

Auxiliary deadbolts | Grade 1 | Heavy duty

QDB100 Series

Single cylinder

Available in: 605, 613, 619, 625, 626



Double cylinder Available in: 605, 613, 619, 625,



Model/Series	Functions	Case qty	List price		
			626	605, 613, 619, 625	
QDB180	Single Cylinder	12	154.00	159.00	
QDB181	Single Cylinder SFIC	12	209.00	214.00	
QDB182	Double Cylinder	12	197.00	202.00	
QDB183	Double Cylinder SFIC	12	307.00	312.00	
QDB186	Classroom	12	161.00	166.00	
QDB187	Classroom SFIC	12	216.00	221.00	

Less cylinder		List price
LC	Less Cylinder	Deduct 21.00
	Less SFIC Cylinder	Deduct 55.00

Options		Add
н	Hurricane Compliant	5.00

NOTES:

Consult factory for lead times on 605, 625 finishes.

Auxiliary deadbolts | Grade 1 | Heavy duty

QDB100 Series | Deadbolt options (Specify finish)

Order # with lock		Description	Service part #	Price with lock	Service part list price
----------------------	--	-------------	-------------------	--------------------	----------------------------

Deadbolt: 1 -1/8" x 2 -1/4" Face plate, deadbolt, UL (wide face)

	S4	2-3/4" deadbolt - square corner	8Q00170 N	20.0	0
	R4	2-3/4" deadbolt - radius corner	8Q00169 N	20.0	0
0	S8	2-3/8″ deadbolt - square corner	8Q00168 N	20.0	0
V	R8	2-3/8" deadbolt - radius corner	8Q00167 N	20.0	0

Deadbolt: 1" x 2 -1/4" Face plate, deadbolt, UL (narrow face)

2	NS4	2-3/4" deadbolt - square corner	8Q00237	NC	20.00
	NR4	2-3/4" deadbolt - radius corner	8Q00236	NC	20.00
0	NS8	2-3/8" deadbolt - square corner	8Q00235	NC	20.00
	NR8	2-3/8" deadbolt - radius corner	8Q00234	NC	20.00

Wide face latch filler

0	Wide face latch adaptor plate (converts 1″ latch face plate to 1-1/8″)	8Q00217	N/A	1.90
LI				

No latch

Auxiliary deadbolts | Grade 1 | Heavy duty

QDB100 Series | Strike options (Specify finish)

Order # with lock		Description	Service part #	Price with lock	Service part list price
0	DBS	23⁄4″ x 11⁄8″ Standard Deadbolt Strike and Reinforcer	8Q00164	NC	5.80
0	DBR	23/4" x 11⁄8" Standard Radius Deadbolt Strike and Reinforcer	NC	5.80	
0 0	478S	4 7⁄8" x 11⁄4" ANSI Strike	8Q00244	Add 4.20	9.60
	FLR	21⁄4″ Full Lip Round Corner Strike UL	8Q00316	NC	5.80
	FLS	2 1⁄4″ Full Lip Square Corner Strike UL	8Q00317	NC	5.80
		Plastic Strike Box for QDB100 & QDB200 Series (DBS Strike only)	8Q00161	N/A	3.40

No strike

NOS No Strike	Deduct 5.00
---------------	-------------

Auxiliary deadbolts | Grade 1 | Heavy duty

QDB100 Series | Other parts & screw parts

	Description	Service part #	Service part list price
	Tailpiece for QDB100 & QDB200 Series Double Cylinder (Qty 2)	8Q00085	3.40
	Tailpiece and washer for Single Cylinder QDB100 & QDB200 Series	8Q00083	3.40
00	Spacer Set for Double Cylinder Deadbolt SFIC QDB100 & QDB200 Series (Specify finish)	8Q00082	3.40
	Thick Door Pack for QDB100 Series Single Cylinder (1 3/4"- 2 1/4") (Specify finish)	8Q00077	3.40
	Thick Door Pack for QDB100 & QDB200 Series Double Cylinder (1 3⁄4″- 2 1⁄4″) (Specify finish)	8Q00079	3.40
Ø	Thick Door Kit - Tailpiece and washer for Single Cylinder QDB100 & QDB200 Series (1 3/4"- 2 1/4")	8Q00084	3.40
	Cylinder Screw QDB100 & QDB200 Series	8Q00086	3.40
	Screw Pack for T-Strike (Specify finish)	8Q00058	2.50
	Screw Pack for QDB100 Series Single Cylinder (Specify finish)	8Q00076	3.40
	Screw Pack for QDB100 & QDB200 Series Double Cylinder (Specify finish)	8Q00078	3.40

Auxiliary deadbolts | Grade 2 | Standard duty

QDB200 Series

Single	Cylind	der											
Single	Cylind	der SFIC											
Double	e Cylir	nder											
Double	e Cylir	nder SFI	2									_	
Inside	Turnb	olt							· · ·				
Indicat	tor			605	Bright Bras					W″			
Classr	oom											_	
Classr	oom S	SFIC										_	
Key Co	ontrol									• "		_	
				626	-							_	
								LC	Less Cylind	er			
					_								
					Base pa	rt number							Additional options
	-		Et al a	1.	Decellent	Curth	IZ.		# . C D'		IZ. 1		
	-	iction	-	n				way				ng	Hurricane compliant
	01		020		30		Ы		0		RD		11
										_			
		QDB2	Deadbo	lt table	(new)								
		6A	6-Way	Adjusto	able					К	A		· · · · · · · · · · · · · · · · · · ·
		NOL	No Lat	ch:									
		NR4	Narrov	v Radius	s 2-3/4								ruction Keyed
		NR8	Narrov	v Radius	s 2-3/8								ruction Master Keyed
		NS4	Narrov	v Squar	e 2-3/4					S	К	- Maisor	n Keyed
		NS8	Narrov	v Squar	e 2-3/8							- Maste	r Keyed
		R4	Radius	2-3/4									Master Keyed
		R8										- Great	Grand Master Keyed
			Radius	2-3/8									/
		S4	Radius Square							Z	В	Zero Bit	· · · · · ·
	Single Doubl Doubl Inside Indica Classr	Single Cylind Double Cylin Double Cylin Inside Turnb Indicator Classroom S Key Control ¹	Double Cylinder Double Cylinder SFI0 Inside Turnbolt Indicator Classroom SFIC Key Control* Series Function QDB2 81 6A NOL NR4 NS8 R4	Single Cylinder SFIC Double Cylinder SFIC Inside Turnbolt Indicator Classroom SFIC Key Control [↑] SuDB2 81 626 GA 6-Way NOL No Lat NR4 Narrov NS8 Narrov R4 Radius	Single Cylinder SFIC Double Cylinder SFIC Inside Turnbolt Indicator Classroom SFIC Classroom SFI	Single Cylinder SFIC Double Cylinder SFIC Inside Turnbolt Indicator Classroom SFIC Classroom SFIC Classroom SFIC Classroom SFIC Classroom SFIC Series Function Deadbolt Deadbolt Deadbolt Deadbolt Deadbolt Deadbolt Deadbolt Deadbolt Deadbolt Deadbolt Deadbolt Deadbolt Deadbolt Deadbolt Deadbolt Deadbolt Deadbolt Deadbolt NOL No Latch NR4 Narrow Radius 2-3/4 NS8 Narrow Square 2-3/8 R4 Radius 2-3/4	Single Cylinder SFIC Double Cylinder SFIC Inside Turnbolt Indicator Classroom Classroom SFIC Classroom SFIC Key Control* 626 Satin Nickel 626 Satin Chrome 627 Base part number 628 81 626 628 81 626 629 58 DB2 81 626 58 DB3 626 80 626 80 626 81 626 82 81 64 6-Way Adjustable NOL NoL Latch NR4 Narrow Radius 2-3/4 NS8 Narrow Square 2-3/4 NS8 Narrow Square 2-3/4	Single Cylinder SFIC Double Cylinder SFIC Inside Turnbolt Indicator Classroom SFIC Classroom SFIC Key Control*	Single Cylinder SFIC Double Cylinder SFIC Inside Turnbolt Indicator Classroom Classroom Classroom SFIC Key Control*	Single Cylinder SFIC Double Cylinder SFIC Inside Turnbolt Inside Turnbolt Indicator 605 Bright Brass 613 Oil Rubbed Bronze 613 Oil Rubbed Bronze 613 Oil Rubbed Bronze 613 Oil Rubbed Bronze 625 Bright Chrome 626 Satin Nickel 626 Satin Chrome 626 Satin Chrome LC Less Cylinder Base part number LA Songet "L Classroom SFIC 63 626 Satin Chrome LC Less Cylinder LC Less Cylinder Base part number ODB2 Deadbolt table (new) 6A 6-Way Adjustable NOL No Latch NR8 Narrow Radius 2-3/8 NS4 Narrow Square 2-3/8 R4 Radius 2-3/4	Single Cylinder SFIC Double Cylinder SFIC Inside Turnbolt Indicator Classroom Classroom SFIC Key Control* 605 Bright Brass 613 Oil Rubbed Bronze 619 Satin Nickel 625 Bright Chrome 626 Satin Chrome CLA Sargent *LA* LC Less Cylinder Base part number	Single Cylinder SFIC Double Cylinder SFIC Inside Turnbolt Indicator Classroom Classroom SFIC 605 Bright Brass 613 Oil Rubbed Bronze 613 Oil Rubbed Bronze 625 Bright Chrome 626 Satin Nickel 626 Satin Chrome 627 Base part number Base part number Keyind Mark Strike Keyway # of Pins Keyind Strike Keyway # of Pins Keyind Strike Keyway Strike Keyway # of Pins Keyind KD KA Strike Keyway # of Pins Keyind KD KA Strike Keyway # of Pins KD KA KA NOL N	Single Cylinder SFIC Double Cylinder SFIC Inside Turnbolt Indicator Classroom G13 Oll Rubbed Bronze G13 Oll Rubbed Bronze G13 Oll Rubbed Bronze G25 Bright Chrome G26 Satin Nickel G26 Satin Chrome G27 Base part number Keyway # of Pins Keying SDB2 81 626 S8 DBS BF 6 KD KA Keyed D KA Keyed D KA Keyed A NOL No Latch SK Sk - Constru NS8 Narrow Radius 2-3/8 SK SK - Constru NS8 Narrow Square 2-3/4 SK - Grand

478S	ANSI 4-7/8" x 1-1/4" Strike
DBS	Deadbolt Strike 1-1/8" x 2-3/4" Square
DBR	Deadbolt Strike 1-1/8" x 2-3/4" Radius
FLS	Full Lip Square Corner Strike
FLR	Full Lip 1/4" Radius Corner Strike
NOS	No Strike

Example

If you ordered: QDB281 626 S8 DBS BF6 KD H

You would get: Grade 2 Single Cylinder SFIC Auxiliary Deadbolt, Satin Chrome, 2-3/8" Deadbolt Latch Square, Standard Deadbolt Strike, BEST "F" SFIC Keyway, Keyed Different, Hurricane Compliant.

dormakaba

Auxiliary deadbolts | Grade 2 | Standard duty

QDB200 Series

Single cylinder Available in: 605, 613, 619, 625, 626



Double cylinder Available in: 605, 613, 619, 625, 626



QDB285 Indicator Available in: 605, 613, 619, 625, 626*



Model/Series	Functions	Case qty	List	orice
			626	605, 613, 619, 625
QDB280	Single Cylinder	12	95.00	104.00
QDB281	Single Cylinder SFIC	12	122.00	130.00
QDB282	Double Cylinder	12	118.00	124.00
QDB283	Double Cylinder SFIC	12	176.00	182.00
QDB284	Inside Turnbolt	20	49.00	55.00
QDB285	Indicator	12	79.00	84.00
QDB286	Classroom	12	102.00	109.00
QDB287	Classroom SFIC	12	128.00	136.00

Options		Add
Н	Hurricane Compliant	5.00

NOTES:

* QDB288 is only available with either SA or RA latches. SA and RA latches not available on other deadbolts. Subject to availability. Consult factory.

Auxiliary deadbolts | Grade 2 | Standard duty

QDB200 Series | Deadbolt options (Specify finish)

Order #	Description	Service	Price	Service part
with lock		part #	with lock	list price

1 -1/8" x 2 -1/4" Face plate, deadbolt, UL (wide face)

	S4	2-3/4" deadbolt - square corner	8Q00170	NC	20.00
00000	R4	2-3/4" deadbolt - radius corner	8Q00169	NC	20.00
	S8	2-3/8" deadbolt - square corner	8Q00168	NC	20.00
V	R8	2-3/8" deadbolt - radius corner	8Q00167	NC	20.00

1" x 2 -1/4" Face plate, deadbolt, UL (narrow face)

	NS4	2-3/4" deadbolt - square corner	8Q00237	NC	20.00
	NR4	2-3/4" deadbolt - radius corner 8Q00236			20.00
0	NS8	2-3/8" deadbolt - square corner	8Q00235	NC	20.00
	NR8	2-3/8" deadbolt - radius corner	8Q00234	NC	20.00

6 Way adjustable latches, deadbolt, UL (narrow)

6A 1" square corner, 1" round corner and drive-in	8Q00482	Add 3.10	21.00
---	---------	----------	-------

Wide face latch filler

	Wide face latch adaptor plate (converts 1" latch face plate to 1-1/8")	8Q00217	N/A	1.90
LI				

No latch

NOL	No latch	Deduct 18.00

Auxiliary deadbolts | Grade 2 | Standard duty

QDB200 Series | Strike options (Specify finish)

Order # with lock		Description	Service part #	Price with lock	Service part list price
000	DBS	23⁄4″ x 11⁄8″ Standard Deadbolt Strike and Reinforcer	8Q00164	NC	5.80
0	DBR	23/4" x 11⁄8" Standard Radius Deadbolt Strike and Reinforcer	8Q00530	NC	5.80
0 0	478S	4 7⁄8" x 11⁄4" ANSI Strike	8Q00244	Add 4.00	9.60
	FLR	21⁄4″ Full Lip Round Corner Strike UL	8Q00316	NC	5.80
	FLS	2 1⁄4″ Full Lip Square Corner Strike UL	8Q00317	NC	5.80
		Plastic Strike Box for QDB100 & QDB200 Series (DBS Strike only)	8Q00161	N/A	3.40

No strike

NOS	No Strike	Deduct 5.00
-----	-----------	-------------

Auxiliary deadbolts | Grade 2 | Standard duty

QDB200 Series | Cylinder options (Specify finish)

Order # with lock	Description	Price with lock
Less cylinder		
	Less Cylinder	Deduct 21.00
LC	Less SFIC Cylinder	Deduct 45.00

Auxiliary deadbolts | Grade 2 | Standard duty

QDB200 Series | Other parts & screw parts

	Description	Service part #	Service part list price
	Tailpiece for QDB100 & QDB200 Series Double Cylinder (Qty 2)	8Q00085	3.40
	Tailpiece and washer for Single Cylinder QDB100 & QDB200 Series	8Q00083	3.40
00	Spacer Set for Double Cylinder Deadbolt SFIC QDB100 & QDB200 Series (Specify finish)	8Q00082	3.40
el f	Thick Door Pack for QDB200 Series Single Cylinder (1 3⁄4″- 2 1⁄4″) (Specify finish)	8Q00081	3.40
Mm ²	Thick Door Pack for QDB100 & QDB200 Series Double Cylinder (1 3/4"- 2 1/4") (Specify finish)	8Q00079	3.40
Co Co	Thick Door Kit - Tailpiece and washer for Single Cylinder (1 3/4"- 21/4")	8Q00084	3.40
6	Thick Door Kit - Tailpiece and washer for Single SFIC Cylinder (1 3/4"- 21/4")	8Q00588	3.40
	Cylinder Screw QDB100 & QDB200 Series	8Q00086	3.40
	Screw Pack for T-Strike (Specifyfinish)	8Q00058	2.50
	Screw Pack for QDB200 Series Single Cylinder (Specifyfinish)	8Q00080	3.40
	Screw Pack for QDB100 & QDB200 Series Double Cylinder (Specify finish)	8Q00078	3.40
NO IMAGE	Indicator Emergency Key	8Q00531	3.00
-	SmartKey Learn Tool	8Q00555	5.80
	Reset Cradle for SmartKey cylinders	8Q00484	55.00

dormakaba

Exit devices & trims | Grade 1 | Heavy duty

QED100 Series

			LR	Electrifie	d Latch R	etract	tion			-						
			LRX					n Regi	Jest to Exit	_						
			ED	Electrifie						_						
			EDX			Dogging with Request to Exit				_						
			Х	Request t		<u> </u>				_						
			НС	Hurricane		int†				_						
					-					_	BF	BES	T "F" S	FIC		
											КW	Kwik	set "K	N″		
											WE	Weis	ser "E"			
	Gr	ade 1		36"	Device	36		7FT	7 ft Rod	-	SC	Schl	age "C			
QED1x;		chitectural it Device		48'	' Device	48		8FT	8 ft Rod	-	GA	Yale	"GA"			
		2 2 3 1 60							-	-	LA	Sarg	jent "L	Α"		
											LC	Less	Cylind	er		
				:			Door	:			:					
Series		Function	Opti	ons	Size		Height	*	Finish	Keyw	ay**	Ke	eying*'	ŧ.	Notes	
QED1		15	LR		36"		7FT		313AN	BF		К	D		XXXX	
					-											
	11	Rim Hex	-		-											
	12	Rim Cylii		g	-							Ī	KD .	Кеуе	ed Different	
	13	Rim Fire			-							Ī	КА	Кеуе	ed Alike	
	14	SVR - He			-							Ī		Spec	cial Keying	
	15	SVR - Cy		-	-									- Co	nstruction Keye	ed
	16	SVR - Fir			-									- Co	nstruction Mas	ter Keyed
	17	SVR - LE		-	-								SK	- Ma	ison Keyed	
	18			nder Dog	-									- Ma	ıster Keyed	
	19	SVR - LE		Rated	-									- Gro	and Master Key	red
	24	CVR - He	-		-									- Gre	eat Grand Mast	ter Keyed
	25	CVR - C		-	-							Ī	ZB	Zero	Bitted	
	26	CVR - Fi			-							-		-		
	27	CVR - LE			-											
	28			nder Dog	-											
	29	CVR - LE	3R - Fire	Rated	-			60		nt Brass			_			
										dized Dur		ronze				
								62	6 Satir	n Chrome						

* Applies to Vertical Rods only. ** Applies to Cylinder Dogged only.

⁺ HC is only available for QED111-QED116.

Example

If you ordered: QED115 36" 7FT 313AN BF KD

You would get: Grade 1 Heavy Duty Architectural Surface Vertical Rod Exit Device with Cylinder Dogging for a 7 Foot Door, in Anodized Duronodic Bronze finish. SFIC "F" Keyway, Keyed Different.

Exit devices & trims | Grade 1 | Heavy duty

QED100 Series

Architectural exit device

Available in: 605, 313AN, 626



Model/Series	Functions	Style	Case qty	List price		
				626	605, 313AN	
QED111	Rim - Hex Dog		1	1,129.00	1,163.00	
QED112	Rim - Cylinder Dog		1	1,196.00	1,230.00	
QED113	Rim - Fire Rated		1	1,205.00	1,239.00	
QED114	SVR - Hex Dog	7FT	1	1,482.00	1,516.00	
QED115	SVR - Cylinder Dog	7FT	1	1,549.00	1,583.00	
QED116	SVR - Fire Rated	7FT	1	1,557.00	1,591.00	
QED117	SVR Less Bottom Rod - Hex Dog	7FT	1	1,434.00	1,468.00	
QED118	SVR Less Bottom Rod - Cylinder Dog	7FT	1	1,505.00	1,539.00	
QED119	SVR Less Bottom Rod - Fire Rated	7FT	1	1,511.00	1,545.00	
QED124	CVR - Hex Dog	7FT	1	1,557.00	1,591.00	
QED125	CVR - Cylinder Dog	7FT	1	1,623.00	1,657.00	
QED126	CVR - Fire Rated	7FT	1	1,636.00	1,670.00	
QED127	CVR - LBR - Hex Dog	7FT	1	1,534.00	1,568.00	
QED128	CVR - LBR - Cylinder Dog	7FT	1	1,601.00	1,635.00	
QED129	CVR - LBR - Fire Rated	7FT	1	1,610.00	1,644.00	

Less cylinder		List price
LC	Less Cylinder	Deduct 50.00

Options		Add
8FT	Vertical rod kit for 8FT door application	53.00
48"	48" Device (Consult factory for lead-time)	59.00
НС	Hurricane Compliant Rim	122.00
	Hurricane Compliant SVR	28.00

NOTES:

All LBR fire rated devices include a bottom fire bolt. Consult factory for lead times on 605 finish.

Exit devices & trims | Grade 1 | Heavy duty

QED100 Series | Electrified options (Consult factory for lead times)

QED 100 Series



Model #	Description	List price adder
QEDLR	Electrified Latch Retraction (LR) allows for the remote unlatching of exit devices. Continuous duty solenoids retract latches momentarily or for extended periods of time. Requires the use of power supply 8Q00312 or 8Q00313.	1,056.00
QEDED	Electrified Dogging (ED) allows continuous latch retraction and dogging simultaneously. ED requires first time mechanical activation after which the push bar will continuously hold the push bar and latch retracted. When power is removed or interrupted from the device, the latch bolt will extend and push bar will release. Uses power supply 8Q00314 (on page 50)	911.00
QEDX	Request to Exit (X) is an SPDT (Single Pole Double Throw) switch which monitors the push bar of the exit device. The X switch can be used to activate a door alarm, control a magnetic locking device, shunt a door alarm or signal a control console when the push bar is depressed.	340.00
QEDLRX	Electrified Latch Retraction (LR) device with a Request to Exit (X) switch. Requires the use of power supply 8Q00312 or 8Q00313.	1,311.00
QEDEDX	Electrified Dogging (ED) device with a Request to Exit (X) switch. Uses power supply 8Q00314 (on page 50)	1,168.00

QED100 Series | power supply options (Consult factory for lead times)

Model #	Description	List price adder
8Q00312	Power supply for Electronic Latch Retraction Devices (LR/LRX)	1,145.00
8Q00313	Power supply with Day/Night mode for Electronic Latch Retraction Devices (LR/LRX)	1,302.00

- Electrified product specifications

 Consult Factory for lead times
- Electrification prices should be added to price of device
- Continuous duty solenoids
- Lifetime warranty on exit device; 1 year warranty on electronic components
- LR or LRX requires power supply 8Q00312 or 8Q00313
- Minimum door width 36"
- LR and ED requires the removal of mechanical dogging mechanism
- Options can be used in any Hex Dog or Fire Rated QED 100 Series Device (How to order example: QED111LR 36" 626)

Power Supply Specifications (10" × 10" × 4.25") 8Q00312

- Provides power for up to two LR or LRX devices
- Supplied with wiring diagram in detailed instructions
- Automatic door operator interface
- Independent control of single exit devices (one or two single doors) or sequential operation of two devices (pair of doors) field adjustable latch retraction time delay
- 24VDC or 12 VDC auxiliary power, unfiltered & unregulated


8Q00313

- Same as 8Q00312 with the addition of a day/night mode
- Provides separate input for retracting one exit device or two exit devices sequentially without activating the auto door operator. While the latches are held retracted auto operator can be activated independently from a different output.

dormakaba

Exit devices & trims | Grade 1 | Heavy duty narrow stile

QED200 Series



Applies to Vertical Rods only.

** Applies to Cylinder Dogged only. ⁺ HC is only available for QED111-QED116.

NOTES:

Rim devices with ALS Strike and SVR devices require minimum stile width of 2". Rim devices with HMS and CVR devices require minimum stile wide of 3.5".

Example

If you ordered: QED215 36" 7FT 626 BF KD

You would get: Grade 1 Heavy Duty Narrow Stile Surface Vertical Rod Exit Device with Cylinder Dogging for a 7 Foot Door, in Brushed Chrome finish, SFIC "F" Keyway, Keyed Different.

dormakaba

Exit devices & trims | Grade 1 | Heavy duty narrow stile

QED200 Series

Narrow stile exit device

Available in: 605, 313AN, 626



Model/Series	Functions	Style	Case	List price	
			qty	626	605, 313AN
QED211	Rim - Hex Dog		1	1,318.00	1,367.00
QED212	Rim - Cylinder Dog		1	1,382.00	1,430.00
QED213	Rim - Fire Rated		1	1,394.00	1,441.00
QED214	SVR - Hex Dog	7FT	1	1,778.00	1,829.00
QED215	SVR - Cylinder Dog	7FT	1	1,841.00	1,890.00
QED216	SVR - Fire Rated	7FT	1	1,853.00	1,901.00
QED217	SVR Less Bottom Rod - Hex Dog	7FT	1	1,731.00	1,778.00
QED218	SVR Less Bottom Rod - Cylinder Dog	7FT	1	1,795.00	1,841.00
QED219	SVR Less Bottom Rod - Fire Rated	7FT	1	1,805.00	1,853.00
QED224	CVR - Hex Dog	7FT	1	1,843.00	1,893.00
QED225	CVR - Cylinder Dog	7FT	1	1,906.00	1,956.00
QED226	CVR - Fire Rated	7FT	1	1,920.00	1,966.00
QED227	CVR - LBR - Hex Dog	7FT	1	1,803.00	1,851.00
QED228	CVR - LBR - Cylinder Dog	7FT	1	1,867.00	1,917.00
QED229	CVR - LBR - Fire Rated	7FT	1	1,878.00	1,926.00

Less cylinder		List price
LC	Less Cylinder	Deduct 47.00

Options		Add
8FT	Vertical rod kit for 8FT door application	50.00
48"	48" Device (Consult factory for lead-time)	57.00

* QED213 available with HMS strike only.

NOTES:

All LBR fire rated devices include a bottom fire bolt.

Consult factory for lead times on 605 finish. Rim devices with ALS Strike and SVR devices require minimum stile width of 2". Rim devices with HMS and CVR devices require minimum stile wide of 3.5".

Exit devices & trims | Grade 1 | Heavy duty

QED100/200 Series | Latch & rod parts (Specify finish)

	Description	Service part #	List price
	Top Rod Latch for SVR & LBR - QED100/200 (requires screw pack 8Q00268 - see QED100/200 Other Parts & Screw Packs)	8Q00256	181.00
	Top Rod Latch for CVR - QED100 (requires screw pack 8Q00278 - see QED100/200 Other Parts & Screw Packs)	8Q00271	181.00
	Top Rod Latch for CVR - QED200 (requires screw pack 8Q00278 - see QED100/200 Other Parts & Screw Packs)	8Q00584	136.00
	Bottom Rod Latch for SVR - QED100/200 (requires screw pack 8Q00268 - see QED100/200 Other Parts & Screw Packs)	8Q00257	181.00
	Bottom Rod Latch for CVR - QED100 (requires screw pack 8Q00278 - see QED100/200 Other Parts & Screw Packs)	8Q00272	181.00
nu j	Bottom Rod Latch for CVR - QED200 (requires screw pack 8Q00278 - see QED100/200 Other Parts & Screw Packs)	8Q00585	136.00
nu ^k	Fire Latch for QED100/200 LBR Fire Rated * Can only be used with fire rated LBR devices.	8Q00279	96.00
NO IMAGE	Bottom Rod for SVR - QED100/200 (requires screw pack 8Q00268 - see QED100/200 Other Parts & Screw Packs)	8Q00258	46.00
NO IMAGE	Bottom Rod for CVR - QED100/200	8Q00280	46.00
NO IMAGE	7' Top Rod for SVR & LBR - QED100/200	8Q00259	46.00
NO IMAGE	7' Top Rod for CVR - QED100/200	8Q00281	46.00
NO IMAGE	8' Top Rod for SVR & LBR - QED100/200	8Q00260	53.00
NO IMAGE	8' Top Rod for CVR - QED100/200	8Q00282	53.00
NO IMAGE	QED100/200 Series SVR & LBR, 7′ Top Rod Cover Set (includes top rod and base plate) (requires screw pack 8Q00261 - see QED100/200 Other Parts & Screw Packs)	8Q00249	84.00
NO IMAGE	QED100/200 Series SVR & LBR, 8' Top Rod Cover Set (includes cover and base plate) (requires screw pack 8Q00261 - see QED100/200 Other Parts & Screw Packs)	8Q00250	92.00
NO IMAGE	QED100/200 Series SVR, Bottom Rod Cover Set (includes cover and base plate) (requires screw pack 8Q00261- see QED100/200 Other Parts & Screw Packs)	8Q00251	78.00

Exit devices & trims | Grade 1 | Heavy duty

QED100/200 Series | Strike parts

	Description	Service part #	List price
	Strike Kit for Rim Panic - QED100/200 (includes mounting hardware)	8Q00254	46.00
	Strike Kit for Rim Fire Rated - QED100/200 (includes mounting hardware)	8Q00255	53.00
	Double Door Strike Kit for Rim - QED111 & QED112 (includes mounting hardware)	8Q00269	78.00
	Strike Kit for Top Latch for SVR Panic - QED100/200 (includes mounting hardware)	8Q00247	59.00
	Strike Kit for Top Latch for CVR Panic - QED100/200	8Q00273	59.00
E C	Strike Kit for Top Latch for SVR Fire - QED100/200 (includes mounting hardware)	8Q00248	71.00
	Strike Kit for Top Latch for CVR Fire - QED100/200	8Q00274	71.00
	Strike Kit for Bottom Latch for SVR/CVR Panic - QED100/200 (includes mounting hardware)	8Q00265	59.00
	Strike Kit for Bottom Latch for SVR/CVR Fire - QED100/200 (includes mounting hardware)	8Q00266	59.00
a a a	Strike Shim Kit for QED100/200 Series Rim Devices - 1 Piece	8Q00285	8.70
	Blade Stop Strike For Aluminum Door Application - QED200	S988	107.00

Exit devices & trims | Grade 1 | Heavy duty

QED100/200 Series | Other parts & screw packs

	Description	Service part #	Qty	List price
e e	QED100/200 Series End Cap (Specify finish)	8Q00264	1	46.00
	QED100/200 Series End Cap Bracket and Screw Pack	8Q00246	1	21.00
(1990) 월 (2011) (1990) 월 (2012) (1990) 월 (2012) (1990) 월 (2012) [(1990) [QED100/200 Series SVR & LBR, Top & Bottom Latch Screw Pack (Specify finish)	8Q00268	1	28.00
MILLE I	QED100/200 Series SVR & LBR, Rod Cover Screw Pack	8Q00261	1	25.00
	QED100/200 Series SVR & LBR, Latch Cover Screw Pack (Specify finish)	8Q00262	1	9.50
	QED100/200 Series SVR, Rod Connector Kit (connects top & bottom rod to exit device))	8Q00263	1	28.00
	QED100/200 Series Sex Bolts (Qty 4) (Specify finish)	8Q00267	1	30.00
	QED100/200 Series LBR, Head Cap Plug (black)	8Q00270	1	9.50
	QED100/200 Series Cylinder Mounting Kit for Cylinder Dog Devices (Specify finish)	8Q00252	1	46.00
	QED100/200 Series Hex Wrench for Hex Dog Devices	8Q00253	1	8.10
	Standard Cam for Mortise Cylinder	8Q00119	1	5.80
()-Inner	Cam Mounting Screws for Mortise Cylinders (Qty 2)	8Q00118	1	2.00
	QED100/200 Series CVR Rod Connector	8Q00275	1	28.00
	QED100/200 Series CVR-LBR Rod Connector	8Q00276	1	28.00
	QED100/200 Series CVR Installation Jig	8Q00277	1	13.00
	QED100/200 Series CVR Latch Screw Pack	8Q00278	1	28.00

Exit devices & trims | Grade 1 | Heavy duty

QED100/200 Series | Thick door kits (TDK's)

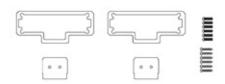
Thick door kits (TDK's) are used to extend the length of the exit trim spindle for non-standard (1-3/4") thick doors. These kits include appropriate length exit trim spindles and fasteners.

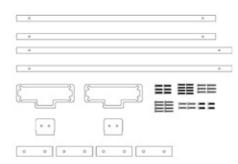


Trim	Door Thickness			List price	
	2"	21/4"	2 1/2"	2 3/4"	
QET130					
QET160	8Q00427	8Q00428	8Q00429	8Q00430	30.00
QET180					
QET165	8Q00431	8Q00432	8Q00433	8Q00434	

QED100/200 Series | Glass bead kits (GBK's) (Specify finish)

- Glass bead kits (GBK's) are used to shim exit devices off the face of a door with raised glass beads. Each kit contains (2) 1/8" shims (total clearance of 1/4") and fasteners.
- Requires the use of a thick door kit (TDK) if using an exit device trim.
- Available finishes: 605, 313, 626

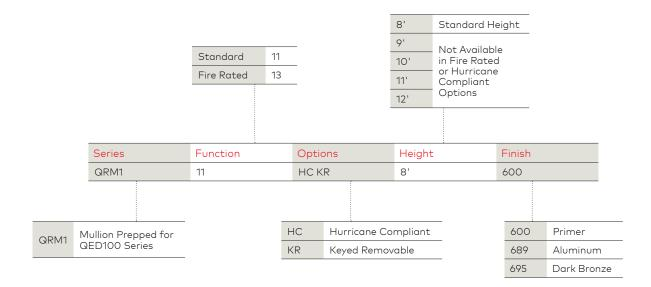




Part #	Model	Finishes	List price
8Q00414	QED100 Rim and CVR Devices	605, 313AN, 626	92.00
8Q00415	QED100 SVR 7FT Device	605, 313AN, 626	226.00
8Q00416	QED100 SVR 8FT Device	605, 313AN, 626	233.00
8Q00586	QED200 Rim and CVR Device	605	
8Q00546	QED200 Rim and CVR Device	313AN	92.00
8Q00547	QED200 Rim and CVR Device	626	
8Q00548	QED200 SVR 7FT Device	605	
8Q00549	QED200 SVR 7FT Device	313AN	226.00
8Q00550	QED200 SVR 7FT Device	626	
8Q00551	QED200 SVR 8FT Device	605	
8Q00552	QED200 SVR 8FT Device	313AN	233.00
8Q00553	QED200 SVR 8FT Device	626	

Exit devices & trims | Grade 1 | Mullions

QRM100 Series



Exit devices & trims | Grade 1 | Mullions

QRM100 Series

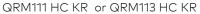
Applications

Use with Rim Exit Devices on pairs of doors

Product specifications

- 2"x 3" (51 mm x 76 mm) steel mullion tube. 1/8" wall thickness
- Hurricane: 2" x 3" steel mullion tube. 5/16" wall thickness.
- Size: Standard for openings 8'0" high, field sizeable for openings less than 8'0". 9', 10', 11' & 12' also available and are field sizeable.
- Mullion is pre-prepped for QED100 Series Exit Devices
- Fire and Hurricane Rating 8' 0" high max.
- Available Finishes: Primer (600), Aluminum (689) and Dark Bronze (695)

Hurricane compliant





QRM100 Series | Keyed removeable mullions (Consult factory for lead times)

Mullions include: mullion tube, cap, base, fasteners. Cylinder not included. Keyed removable mullions utilize standard rim cylinders. Reference cylinders, keys & keying section for more details.

Order #	Description	List Price		
		600	689, 695	
QRM111 KR*	Keyed Removable Mullion	1,272.00	1,427.00	
QRM111 HC KR	Hurricane Compliant, Keyed Removable Mullion	1,638.00	1,746.00	
QRM113 KR	Fire Rated, Keyed Removable Mullion	1,528.00	1,638.00	
QRM113 HC KR	Fire Rated, Hurricane Compliant, Keyed Removable Mullion	1,848.00	1,785.00	

*NOTE: For heights greater than 8', add \$26.00 for each additional 12".

QRM100 Series | Removeable mullions (Consult factory for lead times)

Mullions include: Mullion Tube, Cap, Base, Fasteners

Order #	Description	List Price		
		600	689, 695	
QRM111 *	Removable Mullion	743.00	847.00	
QRM111 HC	Hurricane Compliant, Removable Mullion	1,056.00	1,164.00	
QRM113	Fire Rated, Removable Mullion	954.00	1,056.00	
QRM113 HC	Fire Rated, Hurricane Compliant, Removable Mullion	1,272.00	1,374.00	

*NOTE: For heights greater than 8', add \$26.00 for each additional 12".

Exit devices & trims | Grade 1 | Heavy duty

QET100 Series

	Grade 1	Architectural	I								
	Exit Trim	1	_				KW	Kwikset "KV	V″		
							WE	Weiser "E"			
							SC	Schlage "C"			
							GA	Yale "GA"			
							LA	Sargent "LA	Α"		
							LC	Less Cylinde	er		
		L	Pull								
		E	Sierra								
		Μ	Summ	nit							
		А	Slate								
						_					
eries	5	Function		Design		Finish		eyway	Кеу	ing	Notes
ET1		60		Μ		626	K/	N	KD		XXXX
С		:									
	DL - Dumm	Trim Lever	· (ANSI ()2)							
	;	y Trim Lever								KD	Keyed Different
5	DP - Dumn	ny Trim Pull (/	ANSI 02							KD KA	Keyed Different Keyed Alike
5	DP - Dumn PL - Passag	ny Trim Pull (/ ge Lever (AN	ANSI 02 SI 14)								
5 0 0	DP - Dumn PL - Passag KL - Keyed	ny Trim Pull (/ ge Lever (AN Lever (ANSI	ANSI 02 SI 14) 08)								Keyed Alike
5 0 0 5	DP - Dumn PL - Passag KL - Keyed TP - Thumk	ny Trim Pull (, ge Lever (ANS Lever (ANSI opiece (ANSI	ANSI 02 SI 14) 08) 05)	2)							Keyed Alike Special Keying
5 0 0 5 7	DP - Dumn PL - Passag KL - Keyed TP - Thumb DT - Dumm	ny Trim Pull (, ge Lever (ANS Lever (ANSI ppiece (ANSI ny Thumbpiec	ANSI 02 SI 14) 08) 05) ce (ANS	2)							Keyed Alike Special Keying - Construction Keyed
5 0 0 5 7 0	DP - Dumn PL - Passag KL - Keyed TP - Thumb DT - Dumm	ny Trim Pull (, ge Lever (ANSI Lever (ANSI ppiece (ANSI ny Thumbpiec Latch Lever (ANSI 02 SI 14) 08) 05) ce (ANS	2)						KA	Keyed Alike Special Keying - Construction Keyed - Construction Master Ke
5 0 5 7 0 5	DP - Dumn PL - Passag KL - Keyed TP - Thumb DT - Dumn NL - Night NL - Pull (A	ny Trim Pull (, ge Lever (ANS) Lever (ANS) ppiece (ANS) ny Thumbpiec Latch Lever (NSI 03)	ANSI 02 SI 14) 08) 05) ce (ANS (ANSI 0	2) O2) 3)						KA	Keyed Alike Special Keying - Construction Keyed - Construction Master Ke - Maison Keyed
5 0 5 7 0 5 5 0	DP - Dumn PL - Passag KL - Keyed TP - Thumb DT - Dumn NL - Night NL - Pull (A	ny Trim Pull (, ge Lever (ANSI Lever (ANSI ppiece (ANSI ny Thumbpiec Latch Lever (NSI 03) Latch Lever (ANSI 02 SI 14) 08) 05) ce (ANS (ANSI 0	2) O2) 3)						KA	Keyed Alike Special Keying - Construction Keyed - Construction Master Ke - Maison Keyed - Master Keyed
5 0 5 7 0 5 5 0	DP - Dumn PL - Passag KL - Keyed TP - Thumk DT - Dumn NL - Nught NL - Pull (A NL - Night	ny Trim Pull (, ge Lever (ANSI Lever (ANSI ppiece (ANSI ny Thumbpiec Latch Lever (NSI 03) Latch Lever (ANSI 02 SI 14) 08) 05) ce (ANS (ANSI 0	2) O2) 3)						KA	Keyed Alike Special Keying - Construction Keyed - Construction Master Ke - Maison Keyed - Master Keyed - Grand Master Keyed
5 0 5 7 0 5 5 0	DP - Dumn PL - Passag KL - Keyed TP - Thumk DT - Dumn NL - Nught NL - Pull (A NL - Night	ny Trim Pull (, ge Lever (ANSI Lever (ANSI ppiece (ANSI ny Thumbpiec Latch Lever (NSI 03) Latch Lever (ANSI 02 SI 14) 08) 05) ce (ANS (ANSI 0	2) O2) 3)						KA SK	Keyed Alike Special Keying - Construction Keyed - Construction Master Ke - Maison Keyed - Master Keyed - Grand Master Keyed - Great Grand Master Ke
5 0 5 5 7 0 5 0 0 0	DP - Dumn PL - Passag KL - Keyed TP - Thumk DT - Dumn NL - Nught NL - Pull (A NL - Night	ny Trim Pull (, ge Lever (ANSI Lever (ANSI ppiece (ANSI ny Thumbpiec Latch Lever (NSI 03) Latch Lever (ANSI 02 SI 14) 08) 05) ce (ANS (ANSI 0	2) O2) 3)	605	Bright Brass				KA SK	Keyed Alike Special Keying - Construction Keyed - Construction Master Ke - Maison Keyed - Master Keyed - Grand Master Keyed - Great Grand Master Ke
5 0 5 7 0 5 5 0	DP - Dumn PL - Passag KL - Keyed TP - Thumk DT - Dumn NL - Nught NL - Pull (A NL - Night	ny Trim Pull (, ge Lever (ANSI Lever (ANSI ppiece (ANSI ny Thumbpiec Latch Lever (NSI 03) Latch Lever (ANSI 02 SI 14) 08) 05) ce (ANS (ANSI 0	2) O2) 3)	605 613'	Bright Brass Oil Rubbed Bron	nze			KA SK	Keyed Alike Special Keying - Construction Keyed - Construction Master Ke - Maison Keyed - Master Keyed - Grand Master Keyed - Great Grand Master Ke

690⁺ Painted Duranodic Bronze

* 613 Finish available for lever escutcheon trims;

690 finish available for escutcheon pull trims

Example

If you ordered: QET160 M 626 BF KD

You would get: Grade 1 Escutcheon Trim Lever, Summit design, Satin Chrome Finish SFIC "F"Keyway, Keyed Different. This Trim Matches to the QED100 Series Exit Devices

Exit devices & trims | Grade 1 | Heavy duty

QET100 Series

Escutcheon trims Sierra (E)

Available in: 605, 613**, 626





Model/Series	Functions	Style	Cylinder type	Case qty	List price	
			type		605, 613, 626	
QET120	Dummy Escutcheon Lever - ANSI 02	E/M/A	-	6	493.00	
QET130	Passage Escutcheon Lever - ANSI 14	E/M/A	-	6	493.00	
QET160	Keyed Escutcheon Lever (Classroom) - ANSI 08	E/M/A	Mortise	6	556.00	
QET170*	Night Escutcheon Latch (Storeroom) - ANSI 03	E/M/A	Rim	6	556.00	
QET180	Night Latch Escutcheon Latch (Storeroom) - ANSI 09	E/M/A	Mortise	6	556.00	

Escutcheon trims pull & flat plates

Available in: 605, 626, 690



Model/Series	Functions	Style	Cylinder type	Case qty	List price
			type	447	605, 613, 626
QET125	Dummy Escutcheon Pull - ANSI 02	L	-	6	161.00
QET165*	Thumbpiece Escutcheon Pull - ANSI 05	L	Mortise	6	367.00
QET167	Dummy Thumbpiece Escutcheon Pull - ANSI 02	L	-	6	161.00
QET175*	Night Latch Escutcheon Pull - ANSI 03	L	Rim	6	223.00
QET190	Flat Escutcheon Plate - ANSI 01	L	-	6	97.00


Less cylinder		List price
LC	Less Cylinder	Deduct 47.00

NOTES:

* Not recommended for use on exit devices with vertical rods. Consult factory for lead times on 605 finish.

Exit devices & trims | Grade 1 | Heavy duty narrow stile

QET200 Series



[†] 613 Finish available for lever escutcheon trims;
 690 finish available for escutcheon pull trims

Example

If you ordered: QET260 M 626 BF KD

You would get: Grade 1 Escutcheon Trim Lever, Summit design, Satin Chrome Finish SFIC "F" Keyway, Keyed Different. This Trim Matches to the QED200 Series Exit Devices

Exit devices & trims | Grade 1 | Heavy duty narrow stile

QET200 Series

Escutcheon trims Sierra (E)

Available in: 605, 613**, 626



Escutcheon trims Summit (M) Available in: 605, 613**, 626 Escutcheon trims Slate (A)



Model/Series	Functions	Style	Cylinder Type	Case Qty	List Price
			1780		605, 613, 626
QET220	Dummy Escutcheon Lever - ANSI 02	E/M/A	-	6	496.00
QET230	Passage Escutcheon Lever - ANSI 14	E/M/A	-	6	496.00
QET260	Keyed Escutcheon Lever (Classroom) - ANSI 08	E/M/A	Mortise	6	562.00
QET270*	Night Escutcheon Latch (Storeroom) - ANSI 03	E/M/A	Rim	6	562.00
QET280	Night Latch Escutcheon Latch (Storeroom) - ANSI 09	E/M/A	Mortise	6	562.00

Escutcheon trims pull & flat plates



Model/Series	Functions	Style	Cylinder Type	Case Qty	List Price
			1790	aty	605, 613, 626
QET225	Dummy Escutcheon Pull for Rim/SVR - ANSI 02	L	-	6	162.00
QET226	Dummy Escutcheon Pull for CVR - ANSI 02	L	-	6	162.00
QET275*	Night Latch Escutcheon Pull - ANSI 03	L	Rim	6	225.00
QET290	Flat Escutcheon Plate for Rim/SVR - ANSI 01	L	-	6	97.00
QET291	Flat Escutcheon Plate for CVR - ANSI 01	L	-	6	97.00

Less cylinder		List price
LC	Less Cylinder	Deduct 47.00

NOTES:

* Not recommended for use on exit devices with vertical rods. Consult factory for lead times on 605 finish.

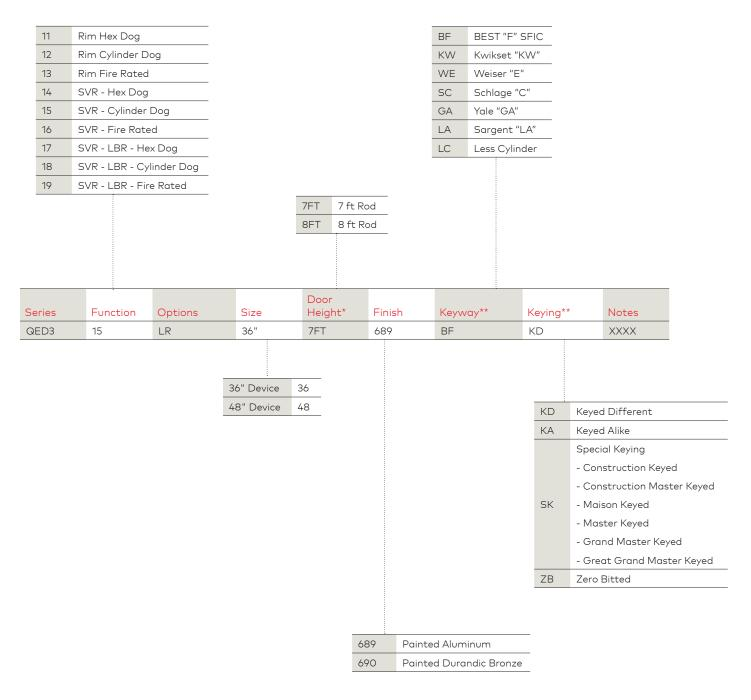
Exit devices & trims | Grade 1 | Heavy duty

QET100/200 Series | Other parts & screw packs

	Description	Service part #	Qty	List price
	QET100/200 Series Screw Pack and Square Pin for Escutcheon Trims	8Q00132	1	5.80
(¢)	QET100/200 Series Screw Pack for Pull Plates	8Q00134	1	1.80
000	QET100/200 Series Cylinder Mounting Kit (Specify finish)	8Q00135	1	30.00
	QET100/200 Series Cylinder Lock and Screw Packfor Thumb Piece Pulls - (Specify finish)	8Q00136	1	7.40
	QET100/200 Series Sex Nuts for Flat Plate - (Qty 2) (Specify finish)	8Q00139	1	7.40
	Rim Cylinder Tailpiece	8Q00140	1	3.40
	Rim Cylinder Tailpiece– Thick Door (Measures 2-3/8")	8Q00480	1	3.40
(0)	Standard Cam for Mortise Cylinder	8Q00119	1	5.80
	Cam Mounting Screws for Mortise Cylinders (Qty 2)	8Q00118	1	2.00
NO IMAGE	Rim Cylinder Retaining Cup	8Q00529	1	7.40

Exit devices & trims | Grade 1 | Standard duty

QED300 Series



* Applies to Vertical Rods only.

** Applies to Cylinder Dogged only.

Example

If you ordered: QED315 36" 7FT 689 BF KD

You would get: Grade 1 Standard Duty Surface Vertical Rod Exit Device 36", with Cylinder Dogging for a 7 Foot Door, in Painted Aluminum finish. SFIC "F" Keyway, Keyed Different.

Exit devices & trims | Grade 1 | Standard duty

QED300 Series

Standard duty exit device

Available in: 689 & 690



Model/Series	Functions		Case qty	List price
				689, 690
QED311	Rim - Hex Dog		4	339.00
QED312	Rim - Cylinder Dog		4	404.00
QED313	Rim - Fire Rated		4	457.00
QED314	Surface Vertical Rod - Hex Dog	7FT	4	555.00
QED315	Surface Vertical Rod - Cylinder Dog	7FT	4	622.00
QED316	Surface Vertical Rod - Fire Rated	7FT	4	705.00
QED317	Surface Vertical Rod Less Bottom Rod - Hex Dog	7FT	4	538.00
QED318	Surface Vertical Rod Less Bottom Rod - Cylinder Dog	7FT	4	604.00
QED319*	Surface Vertical Rod Less Bottom Rod - Fired Rated	7FT	4	705.00

Less cylinder		List price
LC	Less Cylinder	Deduct 47.00

Trim options		List price
8FT	Vertical rod kit for 8FT door application	Add 20.00
48"	48" Device	Add 28.00

NOTES:

*QED319 Includes Bottom Fire Latch.

Exit devices & trims | Grade 1 | Standard duty

QED300 Series | Latch & rod parts (Specify finish)

	Description	Service part #	List price
	Top Rod Latch for SVR & LBR - QED314-QED319 (requires screw pack 8Q00130 - see QED300 Other Parts & Screw Packs)	8Q00111	118.00
ŀ	Bottom Rod Latch for SVR - QED314 & QED315 (requires screw pack 8Q00130 - see QED300 Other Parts & Screw Packs)	8Q00112	118.00
•	Bottom Rod Latch for SVR Fire Rated - QED316 (requires screw pack 8Q00130 - see QED300 Other Parts & Screw Packs)	8Q00113	118.00
	Fire Latch for QED319 SVR-LBR-Fire Rated *Can only be used with Fire Rated LBR devices.	8Q00279	96.00
	Top Rod for SVR & LBR - QED314 - QED319 (7 Foot)	8Q00114	45.00
	Top Rod for SVR & LBR - QED314 - QED319 (8 Foot)	8Q00115	50.00
	Bottom Rod for SVR - QED314, QED315, QED316	8Q00116	45.00

Exit devices & trims | Grade 1 | Standard duty

QED300 Series | Strike parts

	Description	Service part #	List price
	Strike for Rim Panic - QED311 & QED312 (includes mounting hardware)	8Q00120	33.00
	Strike for Rim Fire Rated - QED313 (includes mounting hardware)	8Q00121	33.00
	Double Door Strike for Rim Panic - QED311 & QED312 (includes mounting hardware)	8Q00208	74.00
	Strike for Top Latch for SVR & LBR - QED314 - QED319 (includes mounting hardware)	8Q00128	33.00
	Strike for Bottom Latch for SVR - QED314, QED315 & QED316 (includes mounting hardware)	8Q00127	33.00
0000	Strike Shim Kit for Rim Devices - 1 piece (2 3⁄8 " Backset for QED300 series)	8Q00285	8.70
[0] [0] [0] [0] [0] [0] [0] [0] [0] [0]	Strike Shim Kit for Rim Devices - 4 piece (2 3⁄4″ Backset for QED300 series)	8Q00286	28.00

Exit devices & trims | Grade 1 | Standard duty

QED300 Series | Other parts & screw packs

	Description	Service part #	Qty	List price
	QED300 Series Rim, Head Cap (Specify finish)	8Q00109	1	58.00
	QED300 Series SVR, Head Cap (Specify finish)	8Q00110	1	58.00
0	Standard Cam for Mortise Cylinder	8Q00119	1	5.80
	Cam Mounting Screws for Mortise Cylinders (Qty 2)	8Q00118	1	2.00
	QED300 Series Cylinder Mounting Kit for Cylinder Dog Device - QED312, QED315 & QED318 (Specify finish)	8Q00122	1	30.00
	QED300 Series LBR, Head Cap Plug (black)	8Q00117	1	2.00
	QED300 Series Hex Wrench for Hex Dog Devices - QED311, QED314 & QED317	8Q00124	1	2.00
	QED300 Series Device Mounting Screw Pack	8Q00125	1	6.50
	QED300 Series SVR & LBR, Rod Holder Brackets and Screw Pac- QED314 - QED319 (Specify finish)	8Q00126	1	6.50
	QED300 Series SVR & LBR, Top & Bottom Latch Screw Pac (Specify finish)	8Q00130	1	6.50
	QED300 Series Sex Bolts (Qty 4) (Specify finish)	8Q00131	1	8.00
*	QED300 Series End Cap (Specify finish)	8Q00123	1	30.00

Exit devices & trims | Grade 1 | Standard duty

QED300 Series | Thick door kits (TDK's)

Thick door kits (TDK's) are used to extend the length of the exit trim spindle for non-standard (1-3/4") thick doors. These kits include appropriate length exit trim spindles and fasteners.

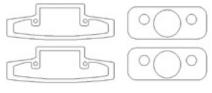


Trim	Door Thickness				List price
	2"	21/4"	2 1/2"	2 3/4"	
QET330					
QET360	8Q00419	8Q00420	8Q00421	8Q00422	26.00
QET370					
QET365	8Q00423	8Q00424	8Q00425	8Q00426	

QED300 Series | Glass bead kits (GBK's) (Specify finish)

- Glass bead kits (GBK's) are used to shim exit devices off the face of a door with raised glass beads. Each kit contains (2) 1/8" shims (total clearance of 1/4") and fasteners.
- Requires the use of a thick door kit (TDK) if using an exit device trim.
- Available finishes: 689, 690

Part #	Device type	Model	Finishes	List price
8Q00411	RIM	QED311, QED312, QED313	(00.0.(00	56.00
8Q00412	SVR	QED314, QED315, QED316	- 689 & 690	74.00



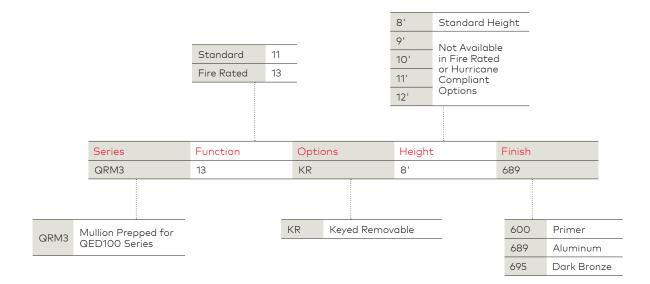
()name	00	12.21
(Instanton	(in	10000141
(manna	Λm	122211



	500	0) h
			-		
			_	\square	\square
==			==	(mmm-) (mmm-)	

Exit devices & trims | Grade 1 | Mullions

QRM300 Series



Example If you ordered: QRM313 KR 8' 689 You would get: Keyed Removable, Fire Rated mullion, 8' height, with Aluminum finish. Prepped for QED300 Series strike.

Exit devices & trims | Grade 1 | Mullions

QRM300 Series

Applications

Use with Rim Exit Devices on pairs of doors

Product specifications

- 2"x 3" (51 mm x 76 mm) steel mullion tube. 1/8" wall thickness.
- Size: Standard for openings 8'0" high, field sizeable for openings less than 8'0". 9', 10', 11' & 12' also available and are field sizeable.
- Mullion is pre-prepped for QED300 Series Exit Devices.
- Fire Rating 8'0" high max.
- Available Finishes: Primer (600), Aluminum (689) and Dark Bronze (695)

Removable keyed mullion



QRM300 Series | Keyed removeable mullions (Consult factory for lead times)

Mullions include: mullion tube, cap, base, fasteners. Cylinder not included. Keyed removable mullions utilize standard rim cylinders. Reference cylinders, keys & keying section for more details.

Order #	Description	List	Price
		600	689, 695
QRM311 KR*	Keyed Removable Mullion	1,259.00	1,413.00
QRM313 KR	Fire Rated, Keyed Removable Mullion	1,516.00	1,621.00

*NOTE: For heights greater than 8', add \$26.00 for each additional 12".

QRM300 Series | Removeable mullions (Consult factory for lead times)

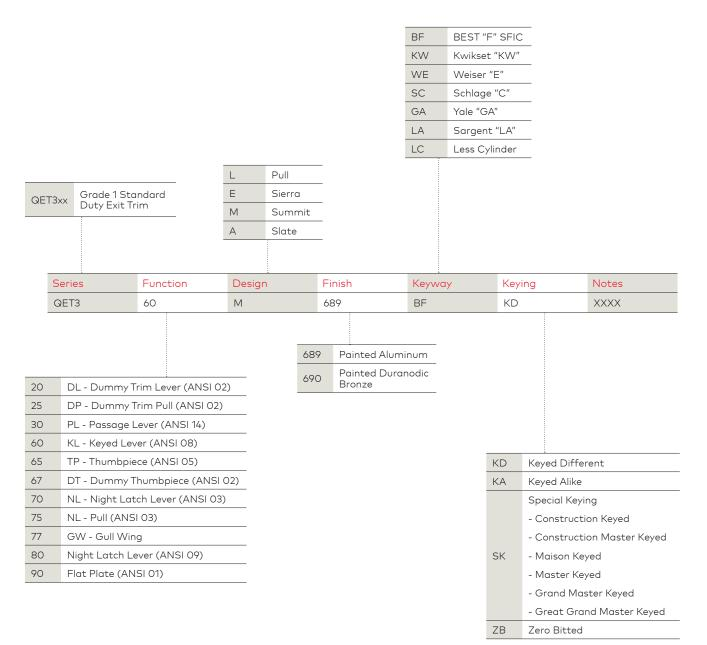
Mullions include: Mullion Tube, Cap, Base, Fasteners

Order #	Description	List	Price
		600	689, 695
QRM311 *	Removable Mullion	733.00	836.00
QRM313	Fire Rated, Removable Mullion	947.00	1,048.00

*NOTE: For heights greater than 8', add \$26.00 for each additional 12".

Exit devices & trims | Grade 1 | Standard duty

QET300 Series



Example

If you ordered: QET360 M 689 BF KD

You would get: Grade 1 Escutcheon Trim Lever, Summit design, Aluminum Finish SFIC "F" Keyway, Keyed Different. This Trim Matches to the QED300 Series Exit Devices

Exit devices & trims | Grade 1 | Standard duty

QET300 Series

Escutcheon trims Sierra (E)

Available in: 689, 690



Escutcheon trims Summit (M)

Available in: 689, 690



Model/Series	Functions	Style	Cylinder type	Case qty	List price
			cype		689, 690
QET320	Dummy Escutcheon Lever - ANSI 02	E/M/A	-	12	221.00
QET330	Passage Escutcheon Lever - ANSI 14	E/M/A	-	12	221.00
QET360	Keyed Escutcheon Lever (Classroom) - ANSI 08	E/M/A	Mortise	12	286.00
QET370*	Night Latch Escutcheon Latch (Storeroom) - ANSI 03	E/M/A	Mortise	12	286.00
QET380	Night Latch Escutcheon Latch (Storeroom) - ANSI 09	E/M/A	Mortise	12	286.00

Escutcheon trims pull & flat plates

Available in: 689, 690



Model/Series	Functions	Style	Cylinder type	Case	List price
			cype	qty	689, 690
QET325	Dummy Escutcheon Pull - ANSI 02	L		12	107.00
QET365*	Thumb Piece Escutcheon Pull - ANSI 05	L	Mortise	12	309.00
QET367	Dummy Thumb Piece Escutcheon Pull - ANSI 02	L		12	107.00
QET375*	Night Latch Escutcheon Pull - ANSI 03	L	Rim	12	168.00
QET377	Gull Wing Escutcheon Pull	L	Rim	12	109.00
QET390	Flat Escutcheon Plate - ANSI 01			12	58.00

Less cylinder		List price
LC	Less Cylinder	Deduct 47.00

NOTES:

* Not recommended for use on exit devices with vertical rods.

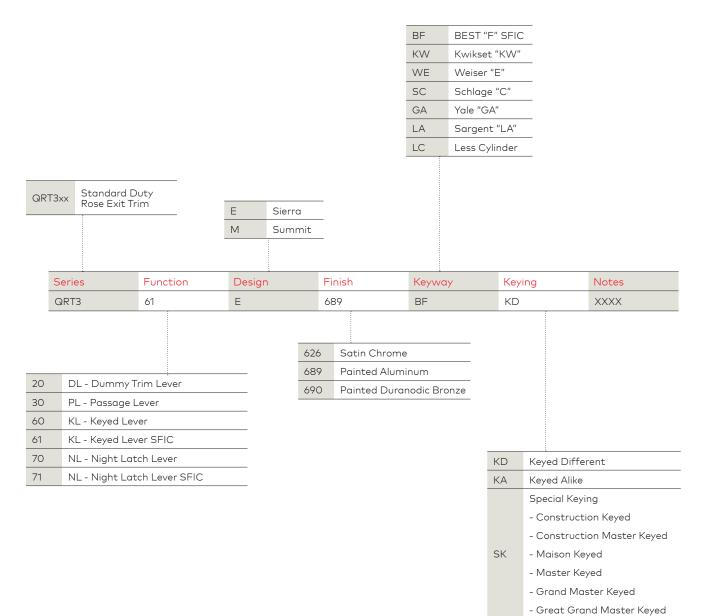
Exit devices & trims | Grade 1 | Standard duty

QET300 Series | Other parts & screw packs

	Description	Service Part #	Qty	List Price
(¢)	QET300 Series Screw Pack for Pull Plates - QET325 & QET375	8Q00134	1	1.80
$\bigcirc $	QET300 Series Cylinder Lock and Screw Pack for Thumb Piece Pulls - QET365	8Q00136	1	7.40
	QET300 Series Screw Pack, Cylinder Mounting Hardware & Square Pin for Escutcheon Trims - QET360, QET370, QET380	8Q00137	1	14.00
	QET300 Series Screw Pack & Square Pin for Escutcheon Trims - QET320 & QET330	8Q00206	1	5.80
	QET300 Series Cylinder Collar (Specify finish)	8Q00138	1	33.00
	QET300 Series Sex Nuts for Flat Plate - QET390 (Qty 2) (Specify finish)	8Q00139	1	7.40
	Rim Cylinder Tailpiece	8Q00140	1	3.40
	Rim Cylinder Tailpiece– Thick Door (Measures 2-3/8")	8Q00480	1	3.40
(o)	Standard Cam for Mortise Cylinder	8Q00119	1	5.80
	Cam Mounting Screws for Mortise Cylinders (Qty 2)	8Q00118	1	2.00
NO IMAGE	Rim Cylinder Retaining Cup	8Q00529	1	7.40

Exit devices & trims | Grade 1 | Standard duty | Round rose

QRT300 Series



ZΒ

Zero Bitted

Example

If you ordered: QRT361 E 689 BF KD

You would get: Standard Duty Keyed Lever Round Rose Trim, Sierra Lever, Painted Aluminum Finish, SFIC "F" Keyway, Keyed Different. This Trim Matches to the QED300 Series Exit Devices

Exit devices & trims | Grade 1 | Standard duty | Round rose

QRT300 Series

Round rose trims Sierra (E)

Available in: 689, 690



Round rose trims Summit (M)

Available in: 689, 690



Model/Series	Functions	Style	Case	List price		
		qty		626	689, 690	
QRT320	Dummy Lever	E/M	12	184.00	145.00	
QRT330	Passage Lever	E/M	12	184.00	145.00	
QRT360	Keyed Lever (Classroom)	E/M	12	230.00	193.00	
QRT361	Keyed Lever SFIC (Classroom)	E/M	12	259.00	221.00	
QRT370	Night Latch Lever (Storeroom)	E/M	12	230.00	193.00	
QRT371	Night Latch Lever SFIC (Storeroom)	E/M	12	259.00	221.00	

Exit devices & trims | Grade 1 | Standard duty | Round rose

QRT300 Series | Other parts & screw packs

	Description	Service Part #	Qty	List Price
	Tailpiece QRT300 Series	8Q00073	1	3.40
	Screw pack for QRT300 series trims (Specify finish)	8Q00219	1	3.00
0000	Strike shim kit for rim devices- 1 piece (2 3⁄8″ Backset for QED300 series)	8Q00285	1	8.70
(a) (a) (a) (a) (a) (a)	Strike shim kit for rim devices - 4 piece (2 3⁄4″ Backset for QED300 series)	8Q00286	1	28.00

Less Cylinder		List Price
	Less Cylinder	Deduct 21.00
LC	Less SFIC Cylinder	Deduct 55.00

Door closers | Grade 1 | Extra heavy duty

QDC100 Series

00	Closer	r Body (No Arms Incl	luded)		_				
11	Tri-Pa	ick Arm			_				
12	Tri-Pa	ick Arm with Hold-O	pen		_				
13	Extra (Duty Arm with Com	pression Stop		_				
14	Extra (Duty Arm with Hold	J-Open and Con	npression Sto					
15	Extra (Duty Arm			_				
16	Extra [Duty Arm with Hold	l-Open						
17	Extra [Duty Arm with Stop	2		_				
18	Extra [Duty Arm with Hold	l-Open and Sto	р	-	R			d Plastic Cover*
19	Extra [Duty Arm with Sprir	ng Stop		_	M	Full-Size N	Aetal Cov	ver
20	Extra [Duty Arm with Hold	l-Open and Spri	ing Stop	_				
	Series	Function	Trim	F	nish	Option	S	Handing	3
	Series QDC1	Function 11	Trim R		nish 39	Option		Handing LH	9
	QDC1	11				num			2
QD	QDC1	11		689	39 Painted Alumir	num Iodic Bro			9
QD	QDC1			689 690	99 Painted Alumir Painted Duran	num Iodic Bro		LH	
QD	QDC1	11		689 690	99 Painted Alumir Painted Duran	num Iodic Bro	nze Handing	QDC	116 HEDA Arm and Metal Cover Only
QD	QDC1	11	R	689 690 696	99 Painted Alumir Painted Duran	num Iodic Bro	nze	LH QDC Left I	116 HEDA Arm and Metal Cover Only

* R - Ships standard

NOTES:

Sex nuts and self tapping screws come standard with QDC100 series door closers.

Example

If you ordered: QDC111 R 689

You would get: Grade 1 Extra Duty Closer - Full Adjustable (Sized 1-6), Tri-pack Arm with Both Delayed Action & Back Check Standard, Round Plastic Cover, Sex Nuts, Self Tapping Screws, Painted Aluminum finish

Door closers | Grade 1 | Extra heavy duty

QDC100 Series

Tri-pack arm

Available in: 689, 690 & 696



Model/Series	Functions	Case qty	List price
			689, 690 & 696
QDC100	Closer Body (Includes Rounded Cover, Screws & Sex Bolt)	3	360.00
QDC100BF	Closer Body w/Barrier Free Option (Includes Rounded Cover, Screws & Sex Bolts)	3	360.00
QDC111	Tri-Pack Arm	3	438.00
QDC112	Tri-Pack Arm with Hold-Open	1	495.00
QDC113	Extra Duty Arm with Compression Stop	1	514.00
QDC114	Extra Duty Arm with Hold-Open and Compression Stop	1	541.00
QDC115	Extra Duty Arm	1	474.00
QDC116	Extra Duty Arm with Hold-Open	1	503.00
QDC117	Extra Duty Arm with Stop	1	489.00
QDC118	Extra Duty Arm with Hold-Open and Stop	1	516.00
QDC119	Extra Duty Arm with Spring Stop	1	602.00
QDC120	Extra Duty Arm with Hold Open and Spring Stop	1	629.00

	Order with closer	Description	With closer	Service part #	List price
	SN	Sex Nuts (Qty 4) (Specify finish)	NC	8Q00097	8.00
 Summing a support 	S/TAP	Self Tapping Screws (Specify Finish)	NC	8Q00436	20.00
	М	QDC100 Series Metal Cover - RH	Add 73.00	8Q01140	73.00
	М	QDC100 Series Metal Cover - LH	Add 73.00	8Q01141	73.00
		Rounded Plastic Cover 689		8Q00540	
NO IMAGE	R	Rounded Plastic Cover 690	NC	8Q00541	39.00
		Rounded Plastic Cover 696		8Q00542	

NOTES:

Consult factory for lead times on Barrier Free (BF) closers and on 696 finish.

Door closers | Grade 1 | Extra heavy duty

QDC100 Series | Other parts & screw packs (Specify finish)

	Description	Service part #	Qty	List price
1	Tri-Pack Arm (requires screw pack 8Q00457)	8Q00462	1	81.00
	Tri-Pack Arm with Hold-Open (requires screw pack 8Q00458)	8Q00463	1	154.00
	Extra Duty Arm with Compression Stop (requires screw pack 8Q00459)	8Q00464	1	170.00
1	Extra Duty Arm with Hold-Open and Compression Stop (requires screw pack 8Q00459)	8Q00465	1	188.00
	Extra Duty Arm (requires screw pack 8Q00460)	8Q00466	1	158.00
	Extra Duty Arm with Hold-Open - Right Hand (requires screw pack 8Q00460)	8Q00467	1	174.00
	Extra Duty Arm with Hold-Open - Left Hand (requires screw pack 8Q00460)	8Q00468	1	174.00
	Extra Duty Arm with Stop (requires screw pack 8Q00459)	8Q01142	1	162.00
Loc	Extra Duty Arm with Hold-Open and Stop (requires screw pack 8Q00459)	8Q01143	1	181.00
	QDC100 Series Plastic Cover	8Q00461	1	42.00
	Mounting Screw Pack for QDC100 Series	8Q00456	1	34.00
	Screw Pack for QDC111 Tri-Pack Arm	8Q00587	1	20.00
	Screw Pack for QDC112 Tri-Pack Arm with Hold-Open	8Q00458	1	19.00
	Screw Pack for QDC113 Extra Duty Arm with Hold-Open & QDC114 Extra Duty Arm with Hold-Open and Compression Stop	8Q00459	1	19.00
	Screw Pack for QDC115 Extra Duty Arm & QDC116 Extra Duty Arm with Hold-Open	8Q00460	1	19.00
	QDC100 Drop Plate Kit - Pull Side, Regular Arm	8Q00469	1	59.00
	QDC100 Drop Plate Kit - Push Side, Top Jamb	8Q00470	1	59.00
1 d	QDC100 Drop Plate Kit - Push Side, Parallel Arm	8Q00471	1	59.00
bo;	QDC100 Drop Plate Kit - Push Side, Top Jamb	8Q00472	1	59.00
	Screw Pack for QDC100 Drop Plates	8Q00473	1	3.90

Door closers | Grade 1 | Extra heavy duty

QDC100 Series | Other parts & screw packs (Specify finish)

	Description	Service part #	Qty	List price
NO IMAGE	Spring Stop Only for Retrofit on QDC113, 114, 117, 118 in Finish 689	8Q00584	1	136.00
NO IMAGE	Spring Stop Only for Retrofit on QDC113, 114, 117, 118 in Finish 690	8Q00585	1	136.00
NO IMAGE	Spring Stop Only for Retrofit on QDC113, 114, 117, 118 in Finish 696	8Q00586	1	92.00
NO IMAGE	Extra Duty Arm with Spring Stop in Finish 689	8Q00534	1	276.00
NO IMAGE	Extra Duty Arm with Spring Stop in Finish 690	8Q00535	1	276.00
NO IMAGE	Extra Duty Arm with Spring Stop in Finish 696	8Q00536	1	276.00
NO IMAGE	Extra Duty Arm with Hold-Open and Spring Stop in Finish 689	8Q00537	1	291.00
NO IMAGE	Extra Duty Arm with Hold-Open and Spring Stop in Finish 690	8Q00538	1	291.00
NO IMAGE	Extra Duty Arm with Hold-Open and Spring Stop in Finish 696	8Q00539	1	291.00

Door closers | Grade 1 | Heavy duty

QDC200 Series

		00	Closer	Body (No Arn	ns Included)					
		11	Tri-Pa	ck Arm						
		12	Tri-Pa	ck Arm with H	lold-Open				_	
		13	Extra l	Duty Arm with	n Compressio	on St	сор		_	
		14	Extra l	Duty Arm with	h Hold-Open	and	Compr	ession Stop	_	
									_	
							F	Full Size	Cover	
							S	Slim Line	e Cover	_
	Series			Function		Trir	n		Fin	ish
	QDC2			11		F			689)
_	Grad	de 1 Hec	1///	-						
D	C2xx Duty	Archite	ectural							
				-						
									689	Painted Aluminum
									690	Painted Duranodic Bronze
									696	Painted Satin Brass

NOTES:

QDC

Sex nuts and self tapping screws come standard with QDC200 series door closers.

Example

If you ordered: QDC211 F 689

You would get: Grade 1 Heavy Duty Slim line Non-Hold Open Door Closer - Full Adjustable (Sized 1-6), Tri-packed Arms with Both Delayed Action & Back Check Standard, Full Sized cover, Painted Aluminum finish, Sex Nuts and Self Tapping Screws

Door closers | Grade 1 | Heavy duty

QDC200 Series

Tri-pack arm

Available in: 689, 690 & 696



Tri-pack arm with hold-open Available in: 689, 690 & 696 Heavy duty arm with compression stop Available in: 689, 690 & 696



Heavy duty arm with hold-open and compression stop Available in: 689, 690 & 696



Model/Series	Functions	Case qty	List price
			689, 690 & 696
QDC200	Closer Body (Includes Closer Body, Cover, Screws & Sex Bolts)	6	248.00
QDC211	Tri-Pack Arm	6	303.00
QDC212	Tri-Pack Arm with Hold-Open	6	351.00
QDC213	Heavy Duty Arm with Compression Stop	3	437.00
QDC214	Heavy Duty Arm with Hold-Open and Compression Stop	3	462.00

	Order with closer	Description	Service part #	With closer	List price
	ciosci		pare #	689, 690 & 696	689, 690 & 696
	F	Full Size Cover (Specify Finish)	8Q00094	NC	29.00
	S	Slim Cover (Specify Finish)	8Q00096	NC	29.00
	SN	Sex Nuts (Qty 4) (Specify Finish)	8Q00097	NC	8.00
 Primaria Pri	S/TAP	Self Tapping Screws (Qty 8) (Specify Finish)	8Q00436	NC	20.00

NOTES:

Consult factory for lead times on 696 finish.

Door closers | Grade 1 | Extra duty

QDC200 Series | Other parts & screw packs (Specify finish)

	Description	Service Part #	Qty	List Price
The second secon	QDC200 Series Plastic Installation Template	8Q00454	1	53.00
~~~~~~~~~~~~~~~~~~~~~~~~~~~~~~~~~~~~~~	Tri-Pack Arm (requires screw pack 8Q00100)	8Q00087	1	56.00
	Tri-Pack Arm with Hold-Open (requires screw pack 8Q00099)	8Q00088	1	108.00
	Heavy Duty Arm with Compression Stop (requires screw pack 8Q00098)	8Q00089	1	123.00
J	Heavy Duty Arm with Hold-Open and Compression Stop (requires screw pack 8Q00098)	8Q00090	1	136.00
	Pinion Cap - QDC200 Series	8Q00092	1	8.00
	Parallel Arm Bracket (requires screw pack 8Q00102)	8Q00093	1	13.00
11/////	Screw Pack for QDC213 Heavy Duty Arm with Compression Stop & QDC214 Heavy Duty Arm with Hold-Open and Compression Stop	8Q00098	1	3.80
	Screw Pack for QDC212 Tri-Pack Arm with Hold Open	8Q00099	1	3.80
	Mounting Screw Pack for QDC200 Series	8Q00100	1	3.80
	Screw Pack for Parallel Arm Bracket	8Q00102	1	3.80
- Caran - Kanan - Caran - Kanan - Caran - Kanan - Saran - Kanan	Self Tapping Screw Pack (Qty 8)	8Q00436	1	20.00
÷	Small Drop Plate Kit for QDC200 Series, Pull & Push (2.44" x 12.97") Top Jamb & Regular Arm	8Q00105	1	53.00
	Large Drop Plate Kit for QDC200 Series, Pull & Push (3.47" x 12.97") Top Jamb & Regular Arm	8Q00106	1	53.00
	Small Drop Plate Kit for QDC200 Series, Push (2.94" x 12.97") Parallel Arm	8Q00107	1	53.00
	Large Drop Plate Kit for QDC200 Series, Push Parallel Arm	8Q00108	1	53.00

## dormakaba

### Door closers | Grade 1 | Standard duty

#### QDC300 Series

	00			ns Included)							
	11	Tri-Pack	Arm								
	12	Tri-Pack	Arm with H	old-Open							
	13	Extra Du	uty Arm with	n Compressio	on Stop						
	14	Extra Du	uty Arm with	n Hold-Open	and Cor	mpression	Stop				
					F	Full	Size Cove	er			
					NC	C No (	Cover				
Series		F	unction		Trim			Finish	1	Optior	าร
QDC3		1	1		F			689			
										BF	Barrier Free
C3xx Gro	ade 1 Sta	andard Dut	ty							BF	E Barrier Free
C3xx Gro	ade 1 Sto	andard Dut	ty							BF	Barrier Free
C3xx Gro	ade 1 Sta	andard Dut								BF	Barrier Free
C3xx Gro	ade 1 Sta	andard Dut	ty							BF	i Barrier Free
C3xx Gro	ade 1 Sta	andard Dut					68	39	Painted Aluminum	BF	Barrier Free
C3xx Gro	ade 1 Sto	andard Dut					68		Painted Aluminum Painted Duranodic I		Barrier Free

0,0	
696	Painted Satin Brass

NOTES:

Sex nuts and self tapping screws come standard with QDC300 series door closers.

#### Example

If you ordered: QDC311 F 689

You would get: Grade 1 Standard Duty Non-Hold Open Door Closer - Full Adjustable (Sized 1-6), Tri-packed Arms with Both Delayed Action & Back Check Standard, Full Sized cover, Painted Aluminum finish, Sex Nuts and Self Tapping Screws

## Door closers | Grade 1 | Standard duty

### QDC300 Series

**Tri-pack arm** Available in: 689, 690 & 696





Heavy duty arm with compression stop Available in: 689, 690 & 696 Heavy duty arm with holdopen and compression stop Available in: 689, 690 & 696



Model/Series	Functions	Case qty	List price
			689, 690 & 696
QDC300	Closer Body (Includes Closer Body, Cover, Screws & Sex Bolts)	6	162.00
QDC311	Tri-Pack Arm	6	245.00
QDC312	Tri-Pack Arm with Hold-Open	6	289.00
QDC313	Heavy Duty Arm with Compression Stop	3	373.00
QDC314	Heavy Duty Arm with Hold-Open and Compression Stop	3	396.00

	Order with closer	Description	Service part #	With closer	List price
	F	Full Size Cover (Specify Finish)	8Q00095	Add 29.00	29.00
	SN	Sex Nuts (Qty 4) (Specify Finish)	8Q00097	NC	8.00
<ul> <li>Stranding - Stranding</li> </ul>	S/TAP	Self Tapping Screws (Qty 8) (Specify Finish)	8Q00436	NC	20.00

#### NOTES:

Consult factory for lead times on Barrier Free (BF) closers and on 696 finish.

## Door closers | Grade 1 | Standard duty

### QDC300 Series

	Description	Service Part #	Qty	List Price
and the second second	QDC300 Series Plastic Installation Template	8Q00455	1	50.00
e de la companya de	Tri-Pack Arm (requires screw pack 8Q00100)	8Q00087	1	56.00
	Tri-Pack Arm with Hold-Open (requires screw pack 8Q00099)	8Q00088	1	108.00
	Heavy Duty Arm with Compression Stop (requires screw pack 8Q00098)	8Q00089	1	123.00
	Heavy Duty Arm with Hold-Open and Compression Stop (requires screw pack 8Q00098)	8Q00090	1	136.00
	Pinion Cap - QDC300 Series	8Q00092	1	8.00
	Parallel Arm Bracket (requires screw pack 8Q00102)	8Q00093	1	13.00
11///1/19	Screw Pack for QDC313 Dead Stop (Cush) Arm & QDC314 Dead Stop (Cush) Arm Hold-Open	8Q00098	1	3.80
	Screw Pack for QDC312 Hold-Open Arm	8Q00099	1	3.80
nn an na mi	Mounting Screw Pack for QDC300 Series	8Q00100	1	3.80
Î Î Î Î Î Î Î Î	Screw Pack for Parallel Arm Bracket	8Q00102	1	3.80
<ul> <li>Prima</li> </ul>	Self tapping screw pack (Qty 8)	8Q00436	1	20.00
<td>Small Drop Plate Kit for QDC300 Series, (2.38" x 9.76" )</td> <td>8Q00103</td> <td>1</td> <td>50.00</td>	Small Drop Plate Kit for QDC300 Series, (2.38" x 9.76" )	8Q00103	1	50.00
	Large Drop Plate Kit for QDC300 Series, (3.27" x 9.76" )	8Q00104	1	50.00

						Case Bo	x		Unit Bo	x
Product	Function	Unit weight	Case qty	Pallet qty	Length	Width	Height	Length	Width	Height
QCL100 Se	ries - Grade 1 Cylindrical locks									
QCL120	Dummy	1.55	12	432	14	11.75	7.5	6.75	3.75	3.25
QCL130	Passage	4.7	6	192	15.5	12.5	10.25	7.5	9.75	4
QCL135	Communicating	4.8	6	192	15.5	12.5	10.25	7.5	9.75	4
QCL140	Privacy	4.8	6	192	15.5	12.5	10.25	7.5	9.75	4
QCL150	Entry	5	6	192	15.5	12.5	10.25	7.5	9.75	4
QCL151	Entry SFIC	5	6	192	15.5	12.5	10.25	7.5	9.75	4
QCL160	Classroom	5	6	192	15.5	12.5	10.25	7.5	9.75	4
QCL161	Classroom SFIC	5	6	192	15.5	12.5	10.25	7.5	9.75	4
QCL170	Storeroom	5	6	192	15.5	12.5	10.25	7.5	9.75	4
QCL171	Storeroom SFIC	5	6	192	15.5	12.5	10.25	7.5	9.75	4
QCL200 Se	ries - Grade 2 Cylindrical locks	L	1				1			
QCL220	Dummy	1.2	12	432	14	11.75	7.5	6.75	3.75	3.25
QCL230	Passage	4	6	192	15.5	12.5	10.25	7.5	9.75	4
QCL235	Communicating	4	6	192	15.5	12.5	10.25	7.5	9.75	4
QCL240	Privacy	4.75	6	192	15.5	12.5	10.25	7.5	9.75	4
QCL250	Entry	4.5	6	192	15.5	12.5	10.25	7.5	9.75	4
QCL251	Entry SFIC	4.5	6	192	15.5	12.5	10.25	7.5	9.75	4
QCL260	Classroom	4.5	6	192	15.5	12.5	10.25	7.5	9.75	4
QCL261	Classroom SFIC	4.5	6	192	15.5	12.5	10.25	7.5	9.75	4
QCL270	Storeroom	4.5	6	192	15.5	12.5	10.25	7.5	9.75	4
QCL271	Storeroom SFIC	4.5	6	192	15.5	12.5	10.25	7.5	9.75	4
QCI200 Sei	ries - Grade 2 Interconnect locks	L	-1		1					
QCI230	Single Locking	5.5	6	192	15.5	12.25	10.63	9.63	7.5	4
QCI231	Single Locking SFIC	5.5	6	192	15.5	12.25	10.63	9.63	7.5	4
QCI250	Double Locking	5.5	6	192	15.5	12.25	10.63	9.63	7.5	4
QCI251	Double Locking SFIC	5.5	6	192	15.5	12.25	10.63	9.63	7.5	4
QTL200 Se	ries - Grade 2 Tubular locks									
QTL220	Dummy	1.2	12	432	13.75	12.5	7	6	3.75	3.25
QTL230	Passage	2.3	10	320	17	13.25	8.75	8	6	3.25
QTL235	Communicating	2.5	10	320	17	13.25	8.75	8	6	3.25
QTL240	Privacy	2.8	10	320	17	13.25	8.75	8	6	3.25
QTL250	Entry	2.8	10	320	17	13.25	8.75	8	6	3.25
QTL251	Entry SFIC	2.8	10	320	17	13.25	8.75	8	6	3.25
QTL260	Classroom	2.8	10	320	17	13.25	8.75	8	6	3.25
QTL261	Classroom SFIC	2.8	10	320	17	13.25	8.75	8	6	3.25
QTL270	Storeroom	2.8	10	320	17	13.25	8.75	8	6	3.25
QTL271	Storeroom SFIC	2.8	10	320	17	13.25	8.75	8	6	3.25
QDB100 Se	ries - Grade 1 Deadbolts		-1							
QDB180	Single Cylinder	2.5	12	384	15.75	13.5	6.5	3	4	5
QDB181	Single Cylinder SFIC	2.5	12	384	15.75	13.5	6.5	3	4	5
QDB182	Double Cylinder	2.8	12	384	15.75	13.5	6.5	3	4	5
QDB183	Double Cylinder SFIC	2.8	12	384	15.75	13.5	6.5	3	4	5
QDB186	Classroom	2.5	12	384	15.75	13.5	6.5	3	4	5
QDB187	Classroom SFIC	2.5	12	384	15.75	13.5	6.5	3	4	5
	eries - Grade 2 Deadbolts			1	1	1	1	1	1	1
QDB280	Single Cylinder	2.3	12	384	15.75	13.5	6.5	3	4	5
200200										

QDB282         I           QDB283         I           QDB284         I           QDB285         I           QDB286         C           QDB287         C           QDB288         K           QDB288         K           QDB288         K           QED100 Series         R           QED111 36"         R	Function Double Cylinder Double Cylinder SFIC nside Turnbolt ndicator Classroom Classroom SFIC Key Control - Grade 1 Heavy duty exit devices & trims Rim Hex Dogging	Unit weight 2.7 2.7 2.7 2.3 2.3 2.3 2.25	Case qty 12 12 12 12 12 12 12	Pallet           qty           384           384           384	Length 15.75 15.75	<b>Width</b>	Height 6.5	Length	Width	Height
QDB283         C           QDB284         Ir           QDB285         Ir           QDB286         C           QDB287         C           QDB288         K           QED100 Series         R           QED111 36"         R           QED112 36"         R	Double Cylinder SFIC nside Turnbolt ndicator Classroom Classroom SFIC Key Control - <b>Grade 1 Heavy duty exit devices &amp; trims</b>	2.7 2 1.27 2.3 2.3	12 12 12	384			6.5	3	4	5
QDB284         II           QDB285         II           QDB286         C           QDB287         C           QDB288         K           QED100 Series         GED111 36"           QED112 36"         R	nside Turnbolt ndicator Classroom Classroom SFIC Key Control - <b>Grade 1 Heavy duty exit devices &amp; trims</b>	2 1.27 2.3 2.3	12 12		15.75	10 5				1
QDB285         Ir           QDB286         C           QDB287         C           QDB288         K <b>GED100 Series</b> R           QED111 36"         R           QED112 36"         R	ndicator Classroom Classroom SFIC Key Control - <b>Grade 1 Heavy duty exit devices &amp; trims</b>	1.27 2.3 2.3	12	384		13.5	6.5	3	4	5
QDB286         C           QDB287         C           QDB288         K           QED100 Series         R           QED111 36"         R           QED112 36"         R	Classroom Classroom SFIC Key Control - <b>Grade 1 Heavy duty exit devices &amp; trims</b>	2.3 2.3			15.75	13.5	6.5	3	4	5
QDB287         C           QDB288         K           QED100 Series         R           QED111 36"         R           QED112 36"         R	Classroom SFIC Key Control - <b>Grade 1 Heavy duty exit devices &amp; trims</b>	2.3	12	384	15.75	13.5	6.5	3	4	5
QDB288         K           QED100 Series         R           QED111 36"         R           QED112 36"         R	<ul> <li>Control</li> <li>Grade 1 Heavy duty exit devices &amp; trims</li> </ul>			384	15.75	13.5	6.5	3	4	5
QED100 Series           QED111 36"         R           QED112 36"         R	- Grade 1 Heavy duty exit devices & trims	2.25	12	384	15.75	13.5	6.5	3	4	5
QED111 36" R QED112 36" R			12	384	15.75	13.5	6.5	3	4	5
QED112 36" R	Rim Hex Dogging	5			1				1	-
	and her bogging	11.7	1	40	36	10.25	5	36	10.25	5
	Rim Cylinder Dogging	11.7	1	40	36	10.25	5	36	10.25	5
QED113 36" R	Rim Fire Rated	11.5	1	40	36	10.25	5	36	10.25	5
QED114 36" 7' S	Surface Vertical Rod - Hex Dogging	14.7	1	40	36	10.25	5	36	10.25	5
QED114 36" 8' S	Surface Vertical Rod - Hex Dogging	14.9	1	40	48	10.25	5	48	10.25	5
QED115 36" 7' S	Surface Vertical Rod - Cylinder Dogging	14.7	1	40	36	10.25	5	36	10.25	5
QED115 36" 8' S	Surface Vertical Rod - Cylinder Dogging	14.9	1	40	48	10.25	5	48	10.25	5
QED116 36" 7' S	Surface Vertical Rod - Fire Rated	14.5	1	40	36	10.25	5	36	10.25	5
	Surface Vertical Rod - Fire Rated	14.7	1	40	48	10.25	5	48	10.25	5
QED117 36" 7' S	SVR - Less Bottom Rod - Hex Dogging	14.2	1	40	36	10.25	5	36	10.25	5
	SVR - Less Bottom Rod - Hex Dogging	14.4	1	40	48	10.25	5	48	10.25	5
	SVR - Less Bottom Rod - Cylinder Dogging	14.2	1	40	36	10.25	5	36	10.25	5
	SVR - Less Bottom Rod - Cylinder Dogging	14.4	1	40	48	10.25	5	48	10.25	5
	SVR - Less Bottom Rod - Fire Rated	14.7	1	40	36	10.25	5	36	10.25	5
	SVR - Less Bottom Rod - Fire Rated	14.9	1	40	48	10.25	5	48	10.25	5
-	Concealed Vertical Rod - Hex Dogging	14.7	1	40	36	10.25	5	36	10.25	5
	Concealed Vertical Rod - Hex Dogging	14.9	1	40	48	10.25	5	48	10.25	5
	Concealed Vertical Rod - Cylinder Dogging	14.7	1	40	36	10.25	5	36	10.25	5
	Concealed Vertical Rod - Cylinder Dogging	14.9	1	40	48	10.25	5	48	10.25	5
	Concealed Vertical Rod - Fire Rated	14.5	1	40	36	10.25	5	36	10.25	5
	Concealed Vertical Rod - Fire Rated	14.7	1	40	48	10.25	5	48	10.25	5
	CVR - Less Bottom Rod - Hex Dogging	14.2	1	40	36	10.25	5	36	10.25	5
	CVR - Less Bottom Rod - Hex Dogging	14.4	1	40	48	10.25	5	48	10.25	5
	CVR - Less Bottom Rod - Cylinder Dogging	14.2	1	40	36	10.25	5	36	10.25	5
-	CVR - Less Bottom Rod - Cylinder Dogging	14.4	1	40	48	10.25	5	48	10.25	5
	CVR - Less Bottom Rod - Fire Rated	14.7	1	40	36	10.25	5	36	10.25	5
	CVR - Less Bottom Rod - Fire Rated	14.9	1	40	48	10.25	5	48	10.25	5
	Rim Hex Dogging	14.7	1	40	48	10.25	5	48	10.25	5
	Rim Cylinder Dogging	11.9	1	40	48	10.25	5	48	10.25	5
	Rim Fire Rated	11.7	1	40	48	10.25	5	48	10.25	5
	Surface Vertical Rod - Hex Dogging	14.9	1	40	48	10.25	5	48	10.25	5
	Surface Vertical Rod - Hex Dogging	14.9	1	40	48	10.25	5	48	10.25	5
-	Surface Vertical Rod - Cylinder Dogging	14.9	1	40	48	10.25	5	48	10.25	5
	Surface Vertical Rod - Cylinder Dogging	14.9	1	40	48	10.25	5	48	10.25	5
	Surface Vertical Rod - Cylinder Dogging	15.1	1	40	48	10.25	5	48	10.25	5
		14.7	1	40	48		5	48		5
	Surface Vertical Rod - Fire Rated	14.9	1	40	48	10.25	5	48	10.25	5
	SVR - Less Bottom Rod - Hex Dogging		1	-		10.25 10.25	5	48	10.25 10.25	5
	SVR - Less Bottom Rod - Hex Dogging	14.6	1	40	48					5
	SVR - Less Bottom Rod - Cylinder Dogging SVR - Less Bottom Rod - Cylinder Dogging	14.4 14.6	1	40	48	10.25 10.25	5	48 48	10.25 10.25	5

						Case Bo	x		Unit Bo	x
Product	Function	Unit weight	Case qty	Pallet qty	Length	Width	Height	Length	Width	Height
QED119 48" 7'	SVR - Less Bottom Rod - Fire Rated	14.9	1	40	48	10.25	5	48	10.25	5
QED119 48" 8'	SVR - Less Bottom Rod - Fire Rated	15.1	1	40	48	10.25	5	48	10.25	5
QED124 48" 7'	Concealed Vertical Rod - Hex Dogging	14.9	1	40	48	10.25	5	48	10.25	5
QED124 48" 8'	Concealed Vertical Rod - Hex Dogging	15.1	1	40	48	10.25	5	48	10.25	5
QED125 48" 7'	Concealed Vertical Rod - Cylinder Dogging	14.9	1	40	48	10.25	5	48	10.25	5
QED125 48" 8'	Concealed Vertical Rod - Cylinder Dogging	15.1	1	40	48	10.25	5	48	10.25	5
QED126 48" 7'	Concealed Vertical Rod - Fire Rated	14.7	1	40	48	10.25	5	48	10.25	5
QED126 48" 8'	Concealed Vertical Rod - Fire Rated	14.9	1	40	48	10.25	5	48	10.25	5
QED127 48" 7'	CVR - Less Bottom Rod - Hex Dogging	14.4	1	40	48	10.25	5	48	10.25	5
QED127 48" 8'	CVR - Less Bottom Rod - Hex Dogging	14.6	1	40	48	10.25	5	48	10.25	5
QED128 48" 7'	CVR - Less Bottom Rod - Cylinder Dogging	14.4	1	40	48	10.25	5	48	10.25	5
QED128 48" 8'	CVR - Less Bottom Rod - Cylinder Dogging	14.4	1	40	48	10.25	5	48	10.25	5
QED129 48" 7'	CVR - Less Bottom Rod - Fire Rated	14.9	1	40	48	10.25	5	48	10.25	5
QED129 48" 8'	CVR - Less Bottom Rod - Fire Rated	15.1	1	40	48	10.25	5	48	10.25	5
QET100 Serie	s - Heavy duty escutcheon exit trim		1	-						
QET120	Dummy Escutcheon Lever	2.2	6	288	16.81	14.25	9.13	8.27	5.34	3.34
QET125	Dummy Escutcheon Pull	1.9	6	162	14.9	10.35	8.7	14.37	3.15	3.86
QET130	Passage Escutcheon Lever	2.2	6	288	16.81	14.25	9.13	8.27	5.34	3.34
QET160	Keyed Escutcheon Lever (Classroom)	2.9	6	288	16.81	14.25	9.13	8.27	5.34	3.34
QET165	Thumbpiece Escutcheon Pull	3.1	6	162	14.9	10.35	8.7	14.37	3.15	3.86
QET167	Thumbpiece Dummy Escutcheon Pull	1.9	6	162	14.9	10.35	8.7	14.37	3.15	3.86
QET170	Night Latch Escutcheon Lever (Storeroom)	2.8	6	288	16.81	14.25	9.13	8.27	5.34	3.34
QET175	Night Latch Pull (Storeroom)	1.9	6	162	14.9	10.35	8.7	14.37	3.15	3.86
QET190	Flat/Blank Escutcheon Plate	1.4	6	162	14.9	10.35	8.7	14.37	3.15	3.86
	IES - Grade 1 Standard duty exit devices &		0	102		10100		11107	0110	
QED311 36"	Rim Hex Dogging	6.2	4	48	36.5	16	8.2	36.5	7.25	3.75
QED312 36"	Rim Cylinder Dogging	6.2	4	48	36.5	16	8.2	36.5	7.25	3.75
QED313 36"	Rim Fire Rated	6	4	48	36.5	16	8.2	36.5	7.25	3.75
QED314 36" 7'	Surface Vertical Rod - Hex Dogging	8.2	4	48	36.5	16	8.2	36.5	7.25	3.75
QED314 36" 8'	Surface Vertical Rod - Hex Dogging	8.4	4	48	36.5	16	8.2	36.5	7.25	3.75
QED315 36" 7'	Surface Vertical Rod - Cylinder Dogging	8.2	4	48	36.5	16	8.2	36.5	7.25	3.75
QED315 36" 8'	Surface Vertical Rod - Cylinder Dogging	8.4	4	48	36.5	16	8.2	36.5	7.25	3.75
QED316 36" 7'	Surface Vertical Rod - Fire Rated	8	4	48	36.5	16	8.2	36.5	7.25	3.75
QED316 36" 8'	Surface Vertical Rod - Fire Rated	8.2	4	48	36.5	16	8.2	36.5	7.25	3.75
QED317 36" 7'	SVR - Less Bottom Rod - Hex Dogging	8	4	48	36.5	16	8.2	36.5	7.25	3.75
QED317 36" 8'	SVR - Less Bottom Rod - Hex Dogging	8.2	4	48	36.5	16	8.2	36.5	7.25	3.75
QED318 36" 7'	SVR - Less Bottom Rod - Cylinder Dogging	8	4	48	36.5	16	8.2	36.5	7.25	3.75
QED318 36" 8'	SVR - Less Bottom Rod - Cylinder Dogging	8.2	4	48	36.5	16	8.2	36.5	7.25	3.75
QED318 36" 7'	SVR - Less Bottom Rod - Cymider Dogging	8.2	4	48	36.5	16	8.2	36.5	7.25	3.75
QED319 36" 8'	SVR - Less Bottom Rod - Fire Rated		4	48	36.5	16			7.25	3.75
QED319308	Rim Hex Dogging	8.4	4	48	48.5	16	8.2	36.5		3.75
		6.4	4				8.2	48.5	7.25	
QED312 48"	Rim Cylinder Dogging	6.4	4	48	48.5	16	8.2	48.5	7.25	3.75
	Rim Fire Rated	6.2		48	48.5	16	8.2	48.5	7.25	3.75
QED314 48" 7'	Surface Vertical Rod - Hex Dogging	8.4	4	48	48.5	16	8.2	48.5	7.25	3.75
QED314 48" 8'	Surface Vertical Rod - Hex Dogging	8.6	4	48	48.5	16	8.2	48.5	7.25	3.75
QED315 48" 7'	Surface Vertical Rod - Cylinder Dogging	8.4	4	48	48.5	16	8.2	48.5	7.25	3.75
QED315 48" 8'	Surface Vertical Rod - Cylinder Dogging	8.6	4	48	48.5	16	8.2	48.5	7.25	3.75
QED316 48" 7'	Surface Vertical Rod - Fire Rated	8.2	4	48	48.5	16	8.2	48.5	7.25	3.75

		1				Case Bo	x		Unit Bo	x
Product	Function	Unit weight	Case qty	Pallet qty	Length	Width	Height	Length	Width	Height
QED316 48" 8'	Surface Vertical Rod - Fire Rated	8.4	4	48	48.5	16	8.2	48.5	7.25	3.75
QED317 48" 7'	SVR - Less Bottom Rod - Hex Dogging	8.2	4	48	48.5	16	8.2	48.5	7.25	3.75
QED317 48" 8'	SVR - Less Bottom Rod - Hex Dogging	8.4	4	48	48.5	16	8.2	48.5	7.25	3.75
QED318 48" 7'	SVR - Less Bottom Rod - Cylinder Dogging	8.2	4	48	48.5	16	8.2	48.5	7.25	3.75
QED318 48" 8'	SVR - Less Bottom Rod - Cylinder Dogging	8.4	4	48	48.5	16	8.2	48.5	7.25	3.75
QED319 48" 7'	SVR - Less Bottom Rod - Fire Rated	8.4	4	48	48.5	16	8.2	48.5	7.25	3.75
QED319 48" 8'	SVR - Less Bottom Rod - Fire Rated	8.6	4	48	48.5	16	8.2	48.5	7.25	3.75
QET300 Serie	s - Standard duty escutcheon exit trim									
QET320	Dummy Escutcheon Lever	2.25	12	324	16.81	14.25	9.13	8.27	5.34	3.34
QET325	Dummy Escutcheon Pull	1.9	6	162	14.9	10.35	8.7	14.37	3.15	3.86
QET330	Passage Escutcheon Lever	2.8	12	324	16.81	14.25	9.13	8.27	5.34	3.34
QET360	Keyed Escutcheon Lever (Classroom)	2.8	12	324	16.81	14.25	9.13	8.27	5.34	3.34
QET365	Thumbpiece Escutcheon Pull	3.1	6	162	14.9	10.35	8.7	14.37	3.15	3.86
QET367	Thumbpiece Dummy Escutcheon Pull	1.9	6	162	14.9	10.35	8.7	14.37	3.15	3.86
QET370	Night Latch Escutcheon Lever (Storeroom)	2.8	12	324	16.81	14.25	9.13	8.27	5.34	3.34
QET375	Night Latch Pull (Storeroom)	1.9	6	162	14.9	10.35	8.7	14.37	3.15	3.86
QET377	Gull Wing Trim (Storeroom)	1.7	12	324	16.81	14.25	9.13	8.27	5.34	3.34
QET390	Flat/Blank Escutcheon Plate	1.4	6	162	14.9	10.35	8.7	14.37	3.15	3.86
QRT300 Serie	es - Standard duty round rose trim									
QRT320	Dummy Round Rose	2.07	12	432	14	11.75	7.5	7.5	6.75	3.75
QRT330	Passage Round Rose	2.07	12	432	14	11.75	7.5	7.5	6.75	3.75
QRT360	Entry Round Rose (Classroom)	2.8	12	432	14	11.75	7.5	7.5	6.75	3.75
QRT361	Entry Round Rose SFIC (Classroom)	2.8	12	432	14	11.75	7.5	7.5	6.75	3.75
QRT370	Night Latch Round Rose (Storeroom)	2.8	12	432	14	11.75	7.5	7.5	6.75	3.75
QRT371	Night Latch Round Rose SFIC (Storeroom)	2.8	12	432	14	11.75	7.5	7.5	6.75	3.75
Door closers										
Extra Duty						-				
QDC111	Tri-pack	12.3	3	126	14.25	16.5	6	14.25	5.5	6
QDC112	Tri-pack with Hold Open	13.3	1	138	14.25	5.5	7	14.25	5.5	7
QDC113	Extra Duty Arm with Compression Stop	14	1	138	14.25	5.5	7	14.25	5.5	7
QDC114	Extra Duty Arm with Hold Open and Compression Stop	14	1	115	14.25	5.5	8	14.25	5.5	8
QDC115	Extra Duty Arm	13.6	1	138	14.25	5.5	7	14.25	5.5	7
QDC116	Extra Duty Arm with Hold Open	13.8	1	138	14.25	5.5	7	14.25	5.5	7
Heavy Duty										
QDC211	Tri-pack	6.6	6	180	14.25	15.75	7.5	13.5	4.875	3.25
QDC212	Tri-pack with Hold Open	8	6	180	14.25	15.75	7.5	13.5	4.875	3.25
QDC213	Heavy Duty Arm with Compression Stop	8.5	3	216	14.25	15.75	7.5	13.375	7.875	3.25
QDC214	Heavy Duty Arm with Hold Open and Compression Stop	8.7	3	216	14.25	15.75	7.5	13.375	7.875	3.25
Standard Duty	·									
QDC311	Tri-pack	6.3	6	180	14.25	15.75	7.5	13.5	4.875	3.25
QDC312	Tri-pack with Hold Open	7.7	6	180	14.25	15.75	7.5	13.5	4.875	3.25
QDC313	Heavy Duty Arm with Compression Stop	8.2	3	216	14.25	15.75	7.5	13.375	7.875	3.25
qDC314	Heavy Duty Arm with Hold Open and Compression Stop	8.4	3	216	14.25	15.75	7.5	13.375	7.875	3.25

## **Quoting & Ordering**

Price quotations are based on one (1) shipment to one (1) location, and are valid as identified in the quote but in no case longer than one year from the date of the quote. All exceptions will be evaluated on an individual basis.

All quotation requests will be provided by the dormakaba USA Inc. ("dormakaba USA") Representative where the project is located.

**QUOTING PROCESS AND PROCEDURES:** The following information is necessary to secure a price quotation from dormakaba USA.

- Distributor Name
- Bid Date
- Distributor Location
- Distributor Contact
   Name
- and Phone NumberDistributor e-mail
- contact
- Project Name
- Project Location
- Architects Name, Phone
- Number and Architects Location Specification Writer
- Name, Phone
- Number and Location Competitive Influence /
- Specification

List of materials to be quotedEvery attempt will be made by dormakaba USA to provide the price quotation in a timely manner. Upon completion, you will receive a copy of the quotation which will also include a valid quotation number. Once the project is secured, a copy of the quotation must accompany your purchase order and be forwarded to dormakaba USA Customer Service Department in Indianapolis for processing.

**NON-STANDARD PRODUCT REQUEST:** Please contact your dormakaba USA Representative to complete a Non-Standard Product Request Form.

All requests should be submitted to the following email address: **Email: product.request.us@dormakaba.com** 

Upon receipt of a special order request, dormakaba USA will review the configuration and determine if dormakaba USA is capable of making the special order product and will provide a response to the customer. If dormakaba USA is able to make the special order product, dormakaba USA will provide a specific sku/configuration to the customer for the special order product. This sku/configuration must be identified on all Purchase Orders. In addition, the Purchase Order must be marked as a "Special Order".

**ORDERING:** The following information is required for dormakaba USA to successfully process any order:

- Itemized Purchase Order (PO)
- dormakaba USA Approved Quote

Please send all orders to BAS–orderentry.us@dormakaba.com or by fax to 877–835–1030

**NOTE:** For detailed information on how to place an order for dormakaba USA products as well as BEST masterkey services please see the detailed section regarding "Best Ordering".

ADD ON ORDERS FOR QUOTED PROJECTS: To place an add-on order from a quoted project the Distributor must include the original quote, PO number and/or dormakaba USA's original order number. Add-On orders will be accepted for a period one (1) year from the original order date. Add-On orders received that are outside of the aforementioned period will be forwarded to the dormakaba USA Representative for re-quote.

**STOCKING ORDERS:** All orders for stock replenishment should be marked as "Stock" and indicate a "Ship To" address that coincides with the stocking Distributor warehouse location.

**INCOMPLETE ORDER PROCESS:** All orders are screened upon receipt for complete information. If an order is received incomplete, dormakaba USA Customer Service will make one (1) attempt to contact a Distributor directly for the missing requirements. If the information is not made available to dormakaba USA at that time the order will be referred to the local dormakaba USA Representative for resolution. All incomplete orders will be cancelled if not resolved after fourteen (14) calendar days.

PRICE DISCREPANCY PROCESS: All entered orders are reviewed by dormakaba USA Customer Service for accuracy and pricing consistency between the Distributor and dormakaba USA. Any order determined by dormakaba USA, in its sole and absolute discretion, to have a value greater than the Total Price shown on the Distributor purchase order will be held by dormakaba USA for a Price Discrepancy. dormakaba USA quotes are also reviewed to ensure that they are complete, approved, and match the PO. Due to pricing sensitivity, all price discrepancies must be resolved exclusively by your dormakaba USA Representative.

ORDER CANCELLATION/CHANGES: All requests for Order Cancellations and Changes (Quantity, Shipping, Finish, Function, etc) should be sent directly to dormakaba USA Customer Service. Requests via phone will be accepted, but must be accompanied by a written request. Factory Order Number, PO Number, Account Info, and Detailed Changes must be clearly indicated. Change requests can be submitted via the following methods:

#### Email: BAS-cshelp.us@dormakaba.com Fax: 1-877-835-1030

All order cancellations or changes will be subject to a cancellation fee as defined in dormakaba USA's Terms and Conditions of Sale.

#### PRODUCTION SCHEDULING AND "DO NOT SHIP BEFORE"

**REQUESTS:** All orders are scheduled for production and shipping based on current production lead times and availability. Scheduling is completed only when an order is released from both credit and pricing review.

Exceptions to this policy are made only when the PO is clearly marked: "Do Not Ship Before" followed by the date. (Required Date, Expected Date, etc. do not apply) These orders will be scheduled to ship on or after the date listed.

Changes to "Do Not Ship Before" dates are required in writing and should be sent to: BAS-cshelp.us@dormakaba.com.

Be advised, orders not clearly marked with a "Do Not Ship Before" designation will be payable within normal terms from the actual shipment date.

#### **EXPEDITE REQUESTS:**

- Expedite requests will be reviewed and accommodated by dormakaba USA based on production lead times and availability.
   Email: BAS-expediterequest.us@dormakaba.com
   See the then current dormakaba USA Quick Ship
- See the then current dormakaba USA Quick Ship Program for details.

WHOLESALE PURCHASE: Distributors are also free to utilize dormakaba USA's Authorized Wholesalers to purchase product. dormakaba USA does not make any guarantee of availability or pricing for purchases from an Authorized Wholesaler and the discounts afforded to Distributor by dormakaba USA shall not apply to purchases from an Authorized Wholesaler. The terms and conditions and price of product shall be as mutually agreed between Distributor and Wholesaler.

### **Return authorization form request**

#### Return for Replacement Return for Credit

Date of Request:	
Original Order:	NATURE OF PROBLEM
Date of Request:	
Original P.O.:	Manufacturing Defect
Invoice #:	Warranty Evaluation
Customer Name:	Missing Parts
Account Number:	Wrong Material Received
Address:	Wrong Material Ordered
City:	Wrong Quantity
State: Zip:	Return Inventory
Contact Name:	
E-mail:	
Phone:	<b>NOTE:</b> All returns shall be subject to dormakaba USA Inc.'s current Terms of Sale and Warranty as outlined in the price catalog.

Ship Replacement Material to Address Above

Ship Replacement Material to Address on Order

#### DETAILED DESCRIPTION OF DEFECT OR REASON FOR RETURN

		RETUR	N MATERIAL								
Line Item #	Quantity	Product Nomenclature	Product Description								
Ple	ase e-mail co	ompleted form to BAS-rgacre	ditgrp.us@dormakaba.com or Fax to 1–877–835–1030								

## **Returned authorization (RA)**

**RA REQUESTS:** A Return Authorization Form ("RA") must be utilized to return defective products still under warranty or products deemed repairable by dormakaba USA Inc. ("dormakaba USA"). All products returned to dormakaba USA must have a correct Return Authorization (RA) number applied to the outside of the shipping carton. All products must be returned within sixty (60) calendar days of RA issue date. This process can take up to seven (7) days after product is received at dormakaba USA's factory. If a defective product presents a security risk, an advance replacement may be requested.

RA PROCESS: Requests for warranty related returns can be

#### initiated by submitting an e-mail to

 ${\tt BAS-rgacreditgrp.us} @ dormakaba.com. \\$ 

The RA Request Form must be completed entirely to process an RA. The following information will be needed:

- End User Name
- Account Number
- Item NumberItem Quantity
- Contact NamePhone Number
- Description of the

Sales Order Number

- Purchaser Order Number
- Problem

Upon review and approval of the submitted RA request, a claim number is logged and provided back to the requestor by a dormakaba USA Team member.

Once a claim number is issued, this number should be noted on all references and communications regarding the applicable situation to ensure a claim is easily identified.

Defective product should be returned to the address below. The shipment must be marked with the approved RA claim number to ensure prompt processing and attention. All shipping charges prepaid by customer.

When material is received at dormakaba USA's factory, dormakaba USA will assess and determine the nature of the defect.

Defective goods are replaced upon dormakaba USA's determination.

Credit for material and freight is issued only if deemed appropriate by dormakaba USA. If approved, credit is initiated and a credit memo is mailed to the Distributor within fifteen (15) business days.

#### **PURCHASE ORDERS:**

A Purchase Order (PO) will be required if the Product is:

- 1. Defective and not under warranty, or
- 2. An advance replacement is required without verification of whether the product is defective and under warranty.

Please send Purchase Orders to the following:

 Preferred Method e-mail: BAS-rgacreditgrp.us@dormakaba.com
 Fax: 1-877-835-1030

## dormakaba

### **Returned Authorization (RA) Non-Warranty**

RA POLICY: A Return Authorization Form ("RA") must be utilized to return products that are not defective and otherwise in a resalable condition. Only goods with an invoice date of less than one (1) year will be considered for a non-warranty related return. All materials returned to dormakaba USA Inc. ("dormakaba USA") for any reason (other than warranty), must have a correct RA number applied to the outside of the shipping carton. A thirty percent (30%) re-stocking charge (of the purchase price) will be applied to the Distributor's account for orders returned, including orders that were placed by customer in error. Transportation charges of returned goods must be prepaid by the Distributor. All goods must be returned within sixty (60) calendar days of RA issue date. All goods must be returned in original packaging and be in resalable condition. Product not returned in saleable condition is subject to disposal by dormakaba USA with no credit issued. Commercial Hardware items that are special made to order items will not be returned under any circumstances.

RA PROCESS: Requests for non-warranty related returns can be initiated by submitting an e-mail to

#### BAS-rgacreditgrp.us@dormakaba.com.

The RA Request Form must be completed entirely to process an RA. The following information will be needed:

- Company Name Account Number
- Item Number
- Contact Name
- Item Quantity
- Phone Number
- Purchaser Order Number
- Sales Order Number
- Description of the
- Problem

1. Upon review and approval of the submitted RA request, a claim number is logged and provided back to the requestor by a dormakaba ŬŠA Team member:

- 2. Once a claim number is issued, this number should be noted on all references and communications concerning said RA.
- 3. Product should be returned to the address below. The shipment must be marked with the approved RA claim number to ensure prompt processing and attention. All shipping charges prepaid by customer.

dormakaba USA Inc. Attn: Returns Department 6161 East 75th Street Indianapolis, IN 46250

- 4. The RA will be processed once material is received at dormakaba USA's factory provided it is received in its original packaging and is in saleable condition.
- 5. Credit is issued to the Distributor account and a credit memo is mailed to the Distributor.

### **Fulfillment Issues**

Any quality issues (missing parts, wrong parts, handing, finish, etc) should be submitted electronically to: BAS-rgacreditgrp.us@dormakaba.com or your Local dormakaba USA Representative.

Please reference your original Purchase Order (PO) Number, Factory Order Number, Distributor Account, Contact Information (E-mail/Fax), and include a detailed description of the issue.

1) ITEMS MISSING FROM A SHIPMENT: If you have signed your shipment short, dormakaba USA Customer Service will promptly issue a No Charge replacement order for the missing products.

If the shipment was not signed short but after review, dormakaba USA Customer Service determines (based on shipping weights, packing lists, etc) that the order was indeed shipped short, a No Charge replacement will be issued.

If dormakaba USA Customer Service cannot verify a shipping error, an advance replacement order will be entered, charged, and expedited to the Distributor. The quality issue will be forwarded to the Return Authorization Credit Group for resolution.

If it is determined that the item was omitted from the order due to a dormakaba USA order entry error, a change order will be entered and expedited for the missing products.

Please see price book for further detail.

2) WRONG ITEMS RECEIVED (parts, handing, function, finish, etc):

Advanced replacements will be issued for any wrong items received. Such orders will be charged based on pricing/discounts from the original order. The issue will be forwarded to dormakaba USA's Return Authorization Credit Group for resolution.

Any quality issue that is determined to be either a dormakaba USA order entry and/or manufacturing error will have an advanced replacement order entered and will be expedited. An RA will be issued to return the incorrect products. No re-stock fee will apply for dormakaba USA order entry and/or manufacturing errors.

				UR	CH	PURCHASE (	ORDER	ER			(Attach	Key Syst	(Attach Key System Summary)
		CUS	CUSTOMER SERVICE:	SERVIC	ü.	For Ad	ditional Inf	For Additional Information, Contact:	itact:		dorm	akaba USA	dormakaba USA Inc. USE ONLY
		-	(855) 365-2407	5-2407		Name:				Sales Order #:	#:		
			FAX ORDERS TO:	ERS TO		Phone:				Red'd/Edited By:	l By:		Date:
		-	(877) 835-1030	12-1030		e-mail:				Entered By:			Date:
Bill Tc	Bill To Customer ID:	Date M	Date Written:	Requested Ship	ed Ship	Purchase (	Order #:	Quote #:	*#:	Verified By:			Date:
			_	2						Order Type:			Pcr/Bid#:
Sol	Sold to: Customer Name & Address	ame & Addr	ess		Ship to: (	Ship to: Customer Name & Address	ame & Addr	ess			Special Inst	Special Instructions/Job Name Etc.:	Vame Etc.:
					••• REQU	••• REQUIRED INFO	RMATION	<b>DRMATION FOR ORDERING PROCESSING •••</b>	RING PRO	CESSING	:		
		Product Description Codes	cription C	odes				Keying Configuration	iguration		Multiplier		Detailed Notes & Information
Line Q Item	Qty Series/Function (Part #)	Style	Finish	Latch	Strike	Keyway	Keying	Door/Unit Markings or Key Groups	Key Symbol(s)	MK Symbol(s)	List Price (Required)	Net Price (Auto Fill)	Additional Details to Complete Order

	Detailed Notes & Information	Additional Details to Complete Order													Job Name:
•		Net Price (Auto Fill)													ň
PROCESSING	Multiplier	List Price (Required)													
		MK Symbol(s)													/ritten:
DERING	guration	Key Symbol(s)													Date Written:
ATION FOR ORDERING	Keying Configuration	Door/Unit Markings or Key Groups													Purchase Order #:
		Keying													Purchas
REQUIRED INFORM		Keyway				 	 	 	 			 	 		 Customer Name:
IRED		Strike													Custom
REQU	odes	Latch													er Id:
•	cription C	Finish							 						Bill To Customer Id:
	Product Description Codes	Style													Bill To
	Prc	Series/ Function (Part #)													
		Qty													
		Line Item													

## Keying system summary

Sheet			Date	Purchase Order #:	Sale	s Order #:
1 of 2						
				] [		
	Sold	to:			Ship to:	
1. J	lob Name	& Addres	S	!	5. Key Quantity	
				Master Level	Stamp	Qty
				GGM		
				<b>Д</b> GM		
	2. System	n Status		ML/Group		
New New		Existing	3			
	3. Syste	m Type		Other		
SKD		Maison	(Cross Keying)	Other		
МК		CK (Cor	nstruction Keying)	Other		
🔲						
С сдмк				Change Keys*		Qty
				Per Cylinder/Lockset	:	
	4. Ke	eys		Per Keyed Alike Grou	p	
Keyway Selection					e keys are standard per lockset,	/cylinder.
Kwikset		🔲 Yale - C	<u>SA</u>	Key blanks	cannot be substituted for cut l	keys
U Weiser		🔲 Sargen				
Schlage - C		SFIC -	F (IC Core)		6. Cross Keying	
VKC0 No Bitti Stampir	ng or Key Set ng on Keys	СКС2	Concealed Key Control Cylinders & VKC Keys	Key Symbol	To Be Operat	ed By (OBT)
VKC1 Visual K. (Keys Or	ey Stamping nly)	🗋 СКСЗ	Concealed Key Control Cylinders Only			
VKC2 Special Special (other the symbols)	Stamping han standard s)	DND	Do Not Duplicate (Keys Stamped)			
VKC3 Visual K. (Cylinde levers &	ey Control er face only - deadbolts)		o 6 characters ace: Up to 4 characters			
VKC4 Visual Ki (Keys &	ey Control Cylinder face)	- Cylinder si	de: Up to 6 characters			
L						

### Keying system summary

Sheet	Date	Purchase Order #:	Sales Order #:						
2 of 2									
Sold	to:	10. Bitt	ing List						
		Provide Bitting List for this C	)rder:						
		Yes	No No						
		Letter of Authorization:							
		Attached							
7. Packaging	& Markings	Mail Biting List To::							
Pack Change Keys with Loo	cks/Cylinders (standard)								
Pack Change Keys Separat	tely								
Label Envelopes:		Attention:							
Key Symbol	Door Number								
ССМК	Other*								
*Markings for other		11. Co	ontact						
Ship Change Keys To:		Name of individual in your org about this project, should any (Please Print):	ganization who is knowledgeable y clarification by necessary						
		Name:							
		Fax #::							
Attention:		Phone #::							
		This form has been completed	by (Please Print):						
8. Shipping Instruction	ons For Master Keys	Name:							
Ship Master Keys To:									
		Additional Infor	mation (Attach)						
Attention:									
9. Shipping Instructions	For Construction Keys								
Ship Construction Keys To:									
Attention:									

### Notes

·	
·	
•	
•	
•	
<u>.</u>	
<u>.</u>	
•	
•	
•	
•	
•	
•	
•	
•	
<u>.</u>	

### Notes

•	
•	 
•	
•	
· · · · · · · · · · · · · · · · · · ·	
•	
•	
•	
•	
•	
-	
-	
<u>.</u>	
•	
<u>.</u>	
•	



6161 East 75th Street Indianapolis, IN 46250 USA

Phone 855-365-2407

stanleyhardwarefordoors.com



dormakaba.com